

- Ideal Front-End Filter for European Wireless Receivers
- · Low-Loss, Coupled-Resonator Quartz Design
- · Simple External Impedance Matching
- Complies with Directive 2002/95/EC (RoHS)¹⁰

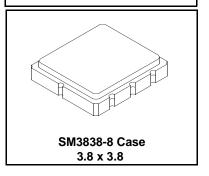


The RF3391D is a low-loss, compact, and economical surface-acoustic-wave (SAW) filter designed to provide front-end selectivity in 433.42 MHz receivers. Receiver designs using this filter include superhet with 10.7 MHz or 500 kHz IF, direct conversion and superregen. Typical applications of these receivers are wireless remote-control and security devices operating in Europe under ETSI I-ETS 300 220.

Characteristic	Value	Units
Input Power Level	+10	dBm
DC Voltage	12	VDC
Storage Temperature Range	-40 to +125	°C
Operating Temperature Range	-40 to +125	°C
Soldering Temperature (10 seconds / 5 cycles maximum)	260	°C

RF3391D

433.42 MHz **SAW Filter**



Electrical Characteristics

Characteristic		Sym	Notes	Minimum	Typical	Maximum	Units	
Center Frequency at 25°C	Center Frequency at 25°C		1, 2, 3		433.42		MHz	
Insertion Loss			1, 3		2.8	3.5	dB	
Passband Ripple (Relative	Passband Ripple (Relative to IL _{MIN}) f _c ±200 kHz		1, 3		1.2	1.8	dB	
3 dB Bandwidth			1, 3	500	600	800	kHz	
Rejection relative to IL _{MIN}	10 - 415 MHz			40	43			
	415 - 425 MHz			30	33	dB		
	425 - 431 MHz		1, 3	20	23			
435 - 440 MHz 445 - 450 MHz				10	13	ив		
				30	33			
	450 - 1000 MHz			40	43			
Temperature	Freq. Temp. Coefficient	FTC			0.032		ppm/°C ²	
Frequency Aging	Absolute Value during the First Year	fA	5		≤10		ppm/yr	
Impedance @ fc	Input $Z_{IN} = R_{IN}IIC_{IN}$	Z _{IN}	4	137.18 Ω 7.58 pF				
	Output $Z_{OUT} = R_{OUT}IIC_{OUT}$	Z _{OUT}		126.97 Ω 7.87 pF				
Lid Symbolization (Y=year	WW=week S=shift)	739 // YWWS						
Standard Reel Quantity	Reel Size 7 Inch	9		500 Pieces/Reel				
	Reel Size 13 Inch			3000 Pieces/Reel				

CAUTION: Electrostatic Sensitive Device. Observe precautions for handling.

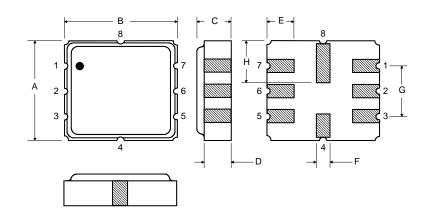
Notes:

- Unless noted otherwise, all measurements are made with the filter installed in the specified test fixture which is connected to a 50 Ω test system with VSWR \leq 1.2:1. The test fixture L and C are adjusted for minimum insertion loss at the filter center frequency, fc. Note that insertion loss and bandwidth and passband shape are dependent on the impedance matching component values and quality. The frequency $\rm f_c$ is defined as the midpoint between the 3dB frequencies.
- Where noted specifications apply over the entire specified operating temperature range of -40°C to +90°C.
- The turnover temperature, T_O, is the temperature of maximum (or turnover) frequency, f_o. The nominal frequency at any case temperature, T_c, may be
- calculated from: $f = f_0 [1 FTC (T_0 T_c)^2]$. Frequency aging is the change in fc with time and is specified at +65°C or less. Aging may exceed the specification for prolonged temperatures above +65°C. Typically, aging is greatest the first year after manufacture, decreasing significantly in subsequent years. The design, manufacturing process, and specifications of this device are subject to change. 5.
- One or more of the following U.S. Patents apply: 4,54,488, 4,616,197, and others pending.
- All equipment designs utilizing this product must be approved by the appropriate government agency prior to manufacture or sale. Tape and Reel Standard Per ANSI / EIA 481.
- This product complies with Directive 2002/95/EC of the European Parlament and of the Council of 27 January 2003 on the restriction of the use of certain hazadous substances in electrical and electronic equipment.

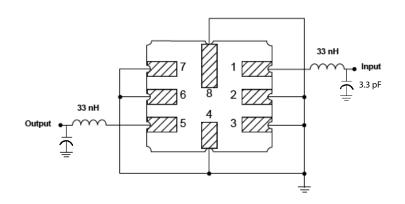
PRIMARY

Electrical Connections

Pin	Connection		
1	Input Ground		
2	Input		
3	Ground		
4	Case Ground		
5	Output		
6	Output Ground		
7	Ground		
8	Case Ground		



Matching Circuit to 50Ω



Case Dimensions

Dimension	mm		Inches			
	Min	Nom	Max	Min	Nom	Max
Α	3.6	3.8	4.0	0.14	0.15	0.16
В	3.6	3.8	4.0	0.14	0.15	0.16
С	1.00	1.20	1.40	0.04	0.05	0.055
D	0.95	1.10	1.25	0.033	0.043	0.05
E	0.90	1.0	1.10	0.035	0.04	0.043
F	0.50	0.6	0.70	0.020	0.024	0.028
G	2.39	2.54	2.69	0.090	0.100	0.110
Н	1.40	1.75	2.05	0.055	0.069	0.080