

Universal Power Supplies

TXH 600 Series, 600 Watt





Features

- Universal input: 90–264 VAC or 120–370 VDC
- Active power factor correction (>0.95)
- High efficiency up to 93%
- Current share function for up to 3 units in parallel
- Adjustable output voltage
- ◆ EMI/EMC compliance with EN 61000-6-3 and EN 61000-6-1
- Remote control input
- Rear side IEC-C13 line socket, including mains switch and fuse
- DC-OK signal and 5 VDC auxiliary output
- Protection against over-voltage, overtemperature, overload and short circuit
- 3-year product warranty



The TXH 600 series models are very compact 600 Watt universal power supplies. Rear side IEC-C13 line socket including mains switch and fuse and the output screw terminal make the connection of these power supplies very easy. Sense line, auxiliary output, remote control, adjustable output voltage, and current share line for up to 3 units in parallel make the units all-purpose applicable.

They come with an active power factor correction. The EMC characteristic is dedicated for applications in industry, IT and domestics. The protection against overvoltage, over-temperature, overload and short circuit and a high efficiency of up to 93% guaranties a reliable operation.

Models				
Order code	Output power	Output voltage	Output current	Efficiency
	max.	nom.	max.	typ.
TXH 120/240/360/480	120 – 480 Watt	see: www.tracopower.com/products/txh.pdf		
TXH 600-112	540 Watt	12 VDC	45 A	90 %
TXH 600-124	600 Watt	24 VDC	25 A	92 %
TXH 600-148	600 Watt	48 VDC	12.5 A	92 %
TXH 600-154	600 Watt	54 VDC	11.1 A	93 %



Universal Power Supplies TXH 600 Series 600 Watt

Input Specifications				
Input voltage	 nominal AC range (universal input) DC range Output power derating at operation below 110 VAC 		100 – 240 VAC 90 – 264 VAC 120 – 370 VDC 1%/V (110 - Vin)	
Input frequency			47 – 63 Hz	
Earth leakage current (240	VAC / 63 Hz)		3.5 mA max.	
Harmonic limits	– Power factor		EN 61000-3-2, Class A & D >0.99 at 115 VAC, >0.95 at 230 VAC	
Input current at full load	– at 115 VAC / 230 VAC		rated 8.0 A / 3.5 A typical: 6.0 A / 2.9 A	
Circuit breaker (slow blow	fuse)		16 A internal	
Output Specification	S			
Voltage set accuracy			±2 % max.	
Output voltage adjustment	range		±5 % with internal potentiometer	
Regulation	Input variationLoad variation (0–100%)		1 % max. 1 % max.	
Minimum load			1%	
Ripple and noise (20 MHz	bandwidth)		<1% Vout [mVp-p]	
Hold-up time			12 ms min.	
Current limitation			auto recovery	
Short circuit protection			no auto recovery (power disconnect required)	
Overvoltage protection by	Zener diode		120 % of Vout typ. auto recovery	
Overtemperature protection	n		auto recovery	
Capacitive load, [µF] max.		12 VDC models: 24 VDC models: 48 VDC models: 54 VDC models:	60′000 μF max. 50′000 μF max. 20′000 μF max. 10′000 μF max.	
General Specificatio	ns			
Temperature ranges	OperatingStorage (non operating)		−25°C to +65°C −25°C to +85°C	
Derating			4 %/K above +50°C	
Temperature coefficient			0.03 %/K	
Humidity (non condensing)			95 % rel max.	
Switching frequency (pulse width modulation PWM)		110 kHz typ. ±10%		
Isolation voltage (60 sec.)	Input/OutputInput/CaseOutput/Case		3'000 VAC 1'500 VAC 500 VAC	
Reliability /calculated MTBF (MIL-HDBK-217F, at +25°C, ground benign)			>100′000 h	

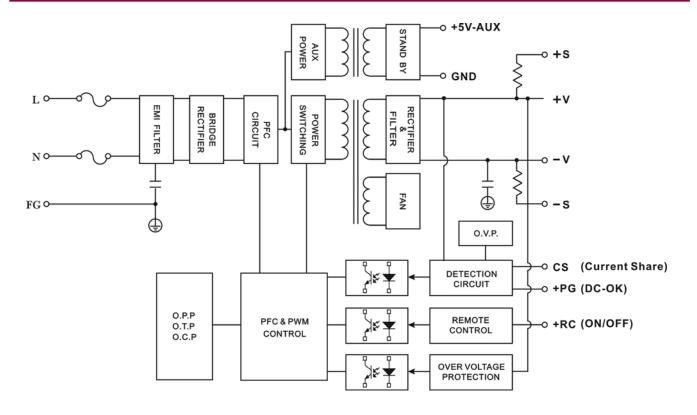
All specifications valid at nominal input voltage, full load and $+25^{\circ}\text{C}$ after warm-up time unless otherwise stated.



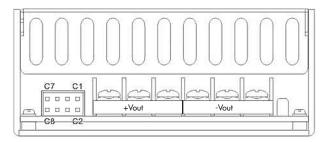
Universal Power Supplies TXH 600 Series 600 Watt

General Specification	ns		
Electromagnetic compatibility (EMC), Emissions		EN 61000-3-2:2006+A1:2009+A2:2009 EN 61000-3-3:2008 EN 55022, class B	
Electromagnetic compatibili	ty (EMC), Immunity - Electrostatic discharge ESD - RF field susceptibility - Electrical fast transient / burst immunity input - Surge immunity line - neutral - Surge immunity line - PE, neutral - PE - Immunity to conducted RF disturbances - Power frequency magnetic field immunity - Mains voltage dips and interruptions	EN 55024 EN 61000-4-2 EN 61000-4-3 EN 61000-4-4 EN 61000-4-5, EN 61000-4-5 EN 61000-4-8 EN 61000-4-11	±2 kV / ±4 kV, criteria A 3 V/m, criteria A ±1 kV, criteria A ±1 kV, criteria A ±2 kV, criteria A 3 V, criteria A 1 A/m, criteria A 30 % 500 ms, criteria A 95 % 10 ms, criteria A 95 % 2500 ms, criteria B
EMC test report		www.tracopower	com/products/txh600-emc.pdf
Degree of protection		class I	
Safety standards			60950-1 2nd: Am 1, 6/A11:2009/A1:2010/A12:2011
Safety approvals	UL online certification UL/cUL 60950-1CB certificate according to IEC/EN 60950-1	www.ul.com -> certifications -> File e188913 www.tracopower.com/products/txh600-cb.pdf	
Environment	– Vibration	3 axes, sine swe	ep, 10-500Hz, 2g, 0.1 oct/min
Altitude during operation		up to 2000 m (6560 ft)	
Environmental compliance	- Reach - RoHS	www.tracopower.com/products/txh-reach.pdf RoHS directive 2011/65/EU	

Block Diagram



Functions



7	5	3	1
OK	GND	CS	+S
Aux	RC	GND	- S
	- 6	4	2

Vout terminals are rated for 25 A max. At higher current connection has to be splitted.

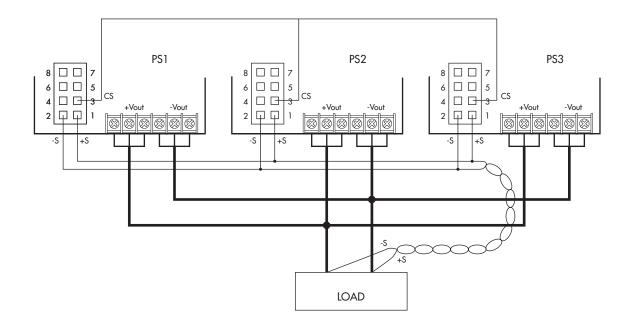
Control connector		
C1	+ Sense	
C2	– Sense	
C3	Current share	
C4	GND (internal connection to -Vout)	
C5	OND (internal confection to -voor)	
C6	Remote Control: open = On, short to GND = Off	
C7	DC-OK signal: 4-6 VDC = On, 0-1 VDC = Off	
C8	+5 VDC aux. ±10%, 0.6 A max.	

Mating connector: Housing: JST PHDR-08VS Crimp: JST SPHD-002T-P0.5

Connection cable with 500mm flying leads included!

Parallel operation:

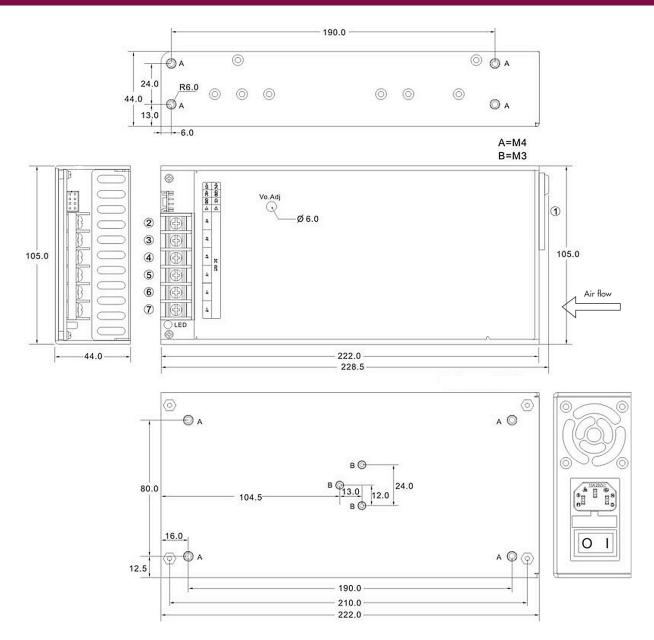
- Difference in Vout among paralleled units should be less than +/-1%
- Output power at parallel operation = rated power per unit x number of unit x 80%
- Shorter wiring to each unit is recommended, as well as twisting +S and -S in pairs, as shown.





Universal Power Supplies TXH 600 Series 600 Watt

Outline Dimensions



Weight: 1030 g

Max. mounting screw penetration: 2.5 mm

Dimensions in [mm]
Tolerance ±05 mm

Connection			
1	1 AC in		
	IEC-C13 line socket		
2-4	+ Vout		
5-7	– Vout		