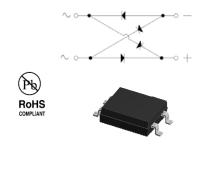


Low Profile Miniature Single Phase Surface Mount Bridge Rectifiers
Reverse Voltage 200~1000V Output Current 0.8A

### **Features**

- · Glass passivated standard bridge rectifiers
- · Ideal for automated placement
- · Low forward voltage drop
- · Low leakage current
- Moisture sensitivity: level 1, per J-STD-020
- Solder dip 260 °C, 10 s
- Low profile, Max Height 1.30mm



#### LPMB

### **Typical Applications**

For use of general purpose AC to DC bridge rectification in power supply, charger, office appliance, home appliance and telecome device.

Maximum Ratings (TA = 25 °C unless otherwise noted)								
Parameter	Symbol	LM02	LM04	LM06	LM08	LM10	Unit	
Maximum repetitive peak reverse voltage	VRRM	200	400	600	800	1000	V	
Maximum RMS voltage	VRMS	140	280	420	560	700	V	
Maximum DC blocking voltage	VDC	200	400	600	800	1000	V	
Maximum average output rectified current	lo(AV) <sup>(1)</sup>	0.8				А		
Peak forward surge current 8.3 ms single half sine-wave superimposed on rated load	IFSM	35				А		
Rating for fusing(t<8.3ms)	l <sup>2</sup> t	5.0				A <sup>2</sup> sec		
Operating junction and storage temperature range	TJ, TSTG	- 55 to + 150					°C	

Electrical Characteristics (TA = 25 °C unless otherwise noted)								
Parameter	Test Conditions	Symbol	LM02	LM04	LM06	LM08	LM10	Unit
Maximum instantaneous forward voltage	IF=0.4 A, TA=25℃	V <sub>F</sub>	1				Volts	
Maximum DC reverse current at rated DC	TA=25℃	I <sub>R</sub>	5					μA
blocking voltage	TA=125℃		100					
Typical junction capacitance	4.0 V, 1 MHz	CJ	15				pF	

Thermal Characteristics								
Parameter	Symbol	LM02	LM04	LM06	LM08	LM10	Unit	
Typical thermal resistance <sup>(1)</sup>	$R_{\theta JA}$	60					°C/W	
	$R_{\theta JC}$	25					C/VV	

Notes: 1. On glass epoxy PCB, mounted on 1.3\*1.3mm solder pads

www.goodark.com 1/4 2014.06-Rev.A

Low Profile Miniature Single Phase Surface Mount Bridge Rectifiers
Reverse Voltage 200~1000V Output Current 0.8A

### Ratings and Characteristics Curves

(TA = 25°C unless otherwise noted)

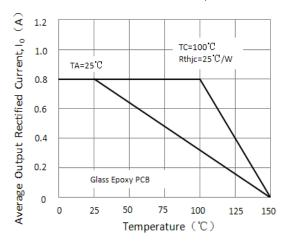


Figure 1.Output Rectifier Current Derating Curve

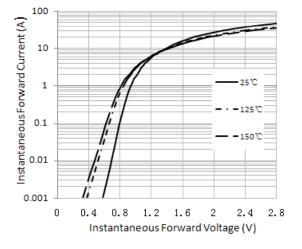


Figure 3. Typical Forward Characteristics

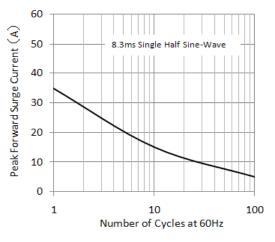


Figure 2.Maximum Non-Repetitive Peak Forward Surge Current

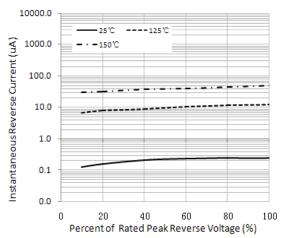


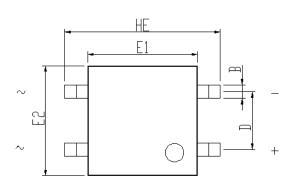
Figure 4. Typical Reverse Characteristics

www.goodark.com 2/4 2014.06-Rev.A



Low Profile Miniature Single Phase Surface Mount Bridge Rectifiers
Reverse Voltage 200~1000V Output Current 0.8A

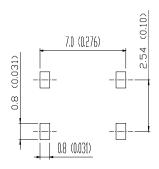
### **Package Outline Dimensions**



DIM	Unit:	mm	Unit: inch		
	MIN	MAX	MIN	MAX	
Α	1.2	1.3	0.047	0.051	
A1	0	0.1	0.000	0.004	
В	0.5	0.75	0.020	0.030	
С	0.1	0.25	0.004	0.010	
D	2.54	typ.	0.10 typ.		
E1	4.7	4.9	0.185	0.193	
E2	4.7	4.9	0.185	0.193	
L	0.4	0.7	0.016	0.028	
HE	6.65	6.95	0.262	0.274	

Mounting pad layout in mm(inch)



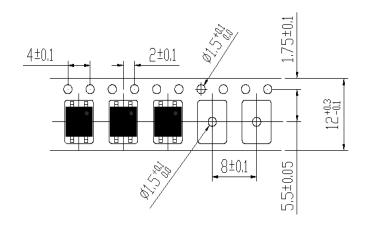


### **Packing Information**

#### Packing quantities:

4000 pcs/Reel, 15 Reels/Box; 12mm Tape, 13" Reel

**Tape & Reel Specification** 



www.goodark.com 3/4 2014.06-Rev.A



Low Profile Miniature Single Phase Surface Mount Bridge Rectifiers Reverse Voltage 200~1000V Output Current 0.8A

### **Disclaimers**

These materials are intended as a reference to assist our customers in the selection of the Suzhou Good-Ark product best suited to the customer's application; they do not convey any license under any intellectual property rights, or any other rights, belonging to Suzhou Good-Ark Electronics Co., Ltd.or a third party.

Suzhou Good-Ark Electronics Co., Ltd. assumes no responsibility for any damage, or infringement of any third-party's rights, originating in the use of any product data, diagrams, charts, programs, algorithms, or circuit application examples contained in these materials.

All information contained in these materials, including product data, diagrams, charts, programs and algorithms represents information on products at the time of publication of these materials, and are subject to change by Suzhou Good-Ark Electronics Co., Ltd. without notice due to product improvements or other reasons. It is therefore recommended that customers contact Suzhou Good-Ark Electronics Co., Ltd. or an authorized Suzhou Good-Ark Electronics Co., Ltd. for the latest product information before purchasing a product listed herein. The information described here may contain technical inaccuracies or typographical errors. Suzhou Good-Ark Electronics Co., Ltd. assumes no responsibility for any damage, liability, or other loss rising from these inaccuracies or errors. Please also pay attention to information published by Suzhou Good-Ark Electronics Co., Ltd. by various means, including our website home page. (http://www.goodark.com)

When using any or all of the information contained in these materials, including product data, diagrams, charts, programs, and algorithms, Please be sure to evaluate all information as a total system before making a final decision on the applicability of the information and products. Suzhou Good-Ark Electronics Co., Ltd. assumes no responsibility for any damage, liability or other loss resulting from the information contained herein.

The prior written approval of Suzhou Good-Ark Electronics Co., Ltd. is necessary to reprint or reproduce in whole or in part these materials.

Please contact Suzhou Good-Ark Electronics Co., Ltd. or an authorized distributor for further details on these materials or the products contained herein.

www.goodark.com 4/4 2014.06-Rev.A