

# POWER TRANSFORMER PC MOUNT: SPLIT PACK

# F24-100

# **Description:**

The F24-100 is a single primary and dual secondary, split bobbin design which operates with an input of 115V. The output voltage will be either 24.0V with a center-tap under a 0.1A load with the secondaries wired in series, or 12.0V under a 0.2A load with the secondaries wired in parallel. The split bobbin design eliminates the need for costly electrostatic shielding.

## **Electrical Specifications (@25C)**

1. Maximum Power: 2.5VA

2. Primary: 115V

3. Secondary: Series: 24.0V CT@ 0.1A

Parallel: 12.0V @ 0.2A

4. Voltage Regulation: 25% TYP @ full load to no load

5. Temperature Rise: 25C TYP6. Hipot tested 100% at 2500 VRMS

#### Construction:

Three flange bobbin construction with primaries and secondaries wound side by side for low capacitive coupling.

### Agency File:

UL: File E53148, UL 5085-2 (506), Class B General Purpose Transformer, cUL: File E53148, UL 5085-2 (506), Class B General Purpose Transformer, Canadian Use (CSA 22.2, No.66.2-06)

This model is also available in Class 2, UL 5085-3 (1585) version as F24-100-C2

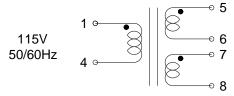


Dimensions: Units in inches.

Ι	W	L	Α	В	С	D	Е	F
1.187	1.125	1.375	0.250	0.250	1.200	0.041	0.020	0.234
14/ 1 1 / 0 0 = 11								

Weight: 0.25 lbs


#### **Schematic:**

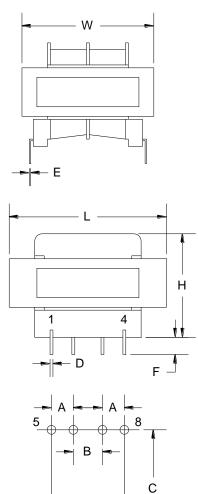


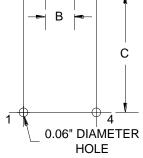
**RoHS Compliance:** As of manufacturing date February 2005, all standard products meet the requirements of 2011/65/EU, known as the RoHS initiative.

As of April 7, 2008, UL standards 506 and 1585 will be migrated to UL 5085-2 and 5085-3, respectively.

\* Upon printing, this document is considered "uncontrolled". Please contact Triad Magnetics' website for the most current version.







**Board Layout**