DESCRIPTION

The VLA308-055R is an isolated DC-DC converter designed to control the industrial equipment. It can convert the high voltage to low voltage. Total output power is 5.0W.

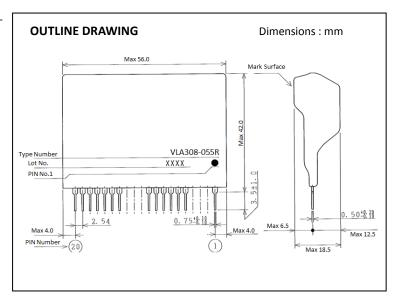
FEATURES

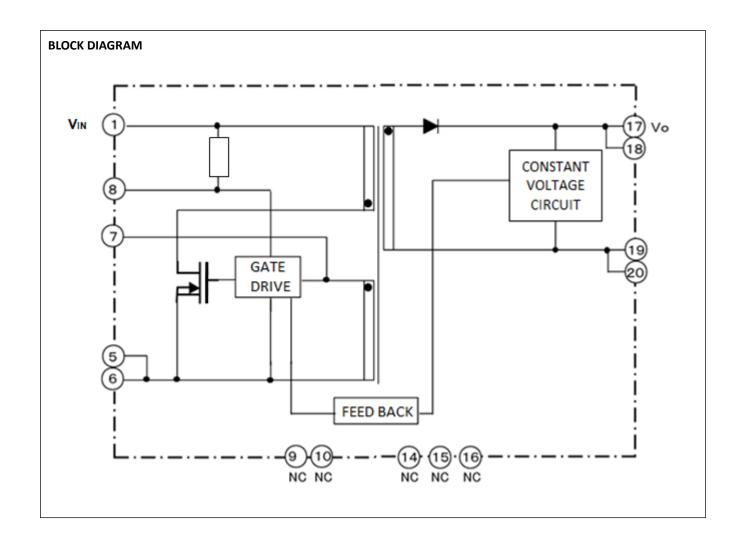
- •Input ----- DC90V to 600V DC
- •Output-----+5.0V, 1.0A (5.0W)
- Electrical isolation (between input and outputs)

----- 2500Vrms 1 minute

APPLICATIONS

On board power supply for control equipment



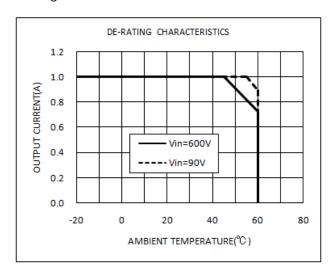


ISOLATED TYPE DC-DC CONVERTER

MAXIMUM RATINGS (unless otherwise noted, Ta=25°C)

Symbol	Parameter	Conditions	Ratings	
V _{IN}	Input voltage	Between pins 1 - 5,6	650	V
Io	Output current	Between pins 17,18 - 19,20	1.0	Α
Topr	Operating temperature	No condensation(*1)	-20 ~ +60	°C
Tstg	Storage temperature	No condensation	-25 ~ +80	ů
Viso	Electrical isolation between input and output	Sine wave voltage, 60Hz, 1min	2500	Vrms

(*1) Please refer to de-rating characteristics.

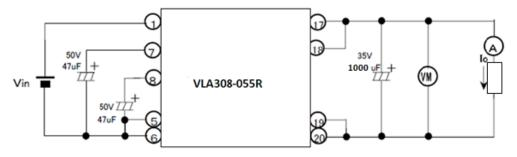


ELECTRICAL CHARACTERISTICS (unless otherwise noted, V_{IN} =600V, Ta=25°C)

Symbol	Parameter	Test conditions	Limits			Linit
			Min.	Тур.	Max.	Unit
V _{IN}	Input voltage	Recommended range	90	350	600	V
Vo	Output voltage	lo=0~1A	4.7	5.0	5.3	V
Reg-I	Input regulation	Io=1A, V _{IN} =90~600V	-	-	70	mV
Reg ₋ -L	Load regulation	Io=0~1A	-	-	70	mV
V_{P-P}	Ripple voltage	lo=1A (*2)		80		mV
η	Efficiency	lo=1A	-	67	-	%

(*2) Not contain the spike noise.

TEST CIRCUIT DIAGRAM



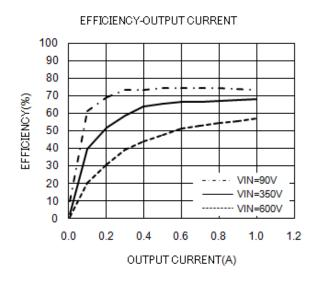
[CAUTION]

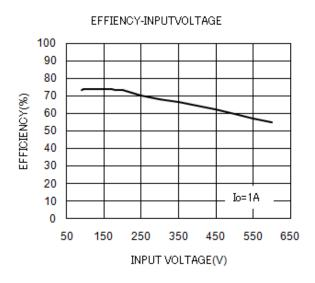
★ It is used the electrolytic capacitors which has the low impedance for output capacitor.

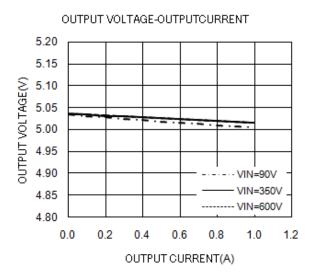
%Brank pin⇒2~4, 11~13 pin

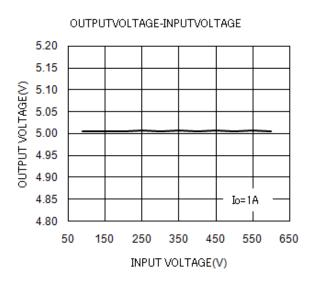
XNC pin⇒9,10,14~16 pin

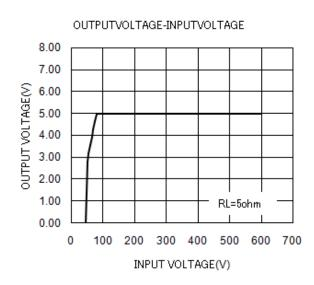
TYPICAL CHARACTERISTICS CURVES (Typical characteristic Ta=25°C)

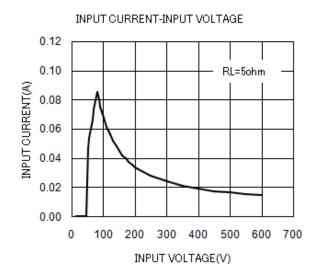












ISOLATED TYPE DC-DC CONVERTER

FOR SAFFTY USING

Great detail and careful attention are given to the production activity of Hics, such as the development, the quality of production, and in it's reliability. However the reliability of Hics depends not only on their own factors but also in their condition of usage. When handling Hics, please note the following cautions.

CAUTIONS			
Packing	The materials used in packing Hics can only withstand normal external conditions. When exposed to outside shocks, rain and certain environmental contaminators, the packing materials will deteriorates. Please take care in handling.		
Carrying	 Don't stack boxes too high. Avoid placing heavy materials on boxes. Boxes must be positioned correctly during transportation to avoid breakage. Don't throw or drop boxes. Keep boxes dry. Avoid rain or snow. Minimal vibration and shock during transportation is desirable. 		
Storage	 When storing Hics, please observe the following notices or possible deterioration of their electrical characteristics, risk of solderability, and external damage may occur. Devices must be stored where fluctuation of temperature and humidity is minimal, and must not be exposed to direct sunlight. Store at the normal temperature of 5 to 30 degrees Celsius with humidity at 40 to 60%. Avoid locations where corrosive gasses are generated or where much dust accumulates. Storage cases must be static proof. Avoid putting weight on boxes. 		
Extended storage	When extended storage is necessary, Hics must be kept non-processed. When using Hics which have been stored for more than one year or under severe conditions, be sure to check that the exterior is free from flaw and other damages.		
Maximum ratings	To prevent any electrical damages, use Hics within the maximum ratings. The temperature, current, voltage, etc. must not exceed these conditions.		
Polarity	To protect Hics from destruction and deterioration due to wrong insertion, make sure of polarity in inserting leads into the board holes, conforming to the external view for the terminal arrangement.		

Keep safety first in your circuit designs!

ISAHAYA Electronics Corporation puts the maximum effort into making semiconductor products better and more reliable, but there is always the possibility that trouble may occur with them. Trouble with semiconductors may lead to personal injury, fire or property damage. Remember to give due consideration to safety when making your circuit designs, with appropriate measures such as (1)placement of substitutive, auxiliary circuits, (2)use of non-flammable material or (3)prevention against any malfunction or mishap.

Notes regarding these materials

- These materials are intended as a reference to our customers in the selection of the ISAHAYA products best suited to the customer's application; they don't convey any license under any intellectual property rights, or any other rights, belonging to ISAHAYA Electronics Corporation or a third party.
- · ISAHAYA Electronics Corporation assumes no responsibility for any damage, or infringement of any third party's rights,
- originating in the use of any product data, diagrams, charts or circuit application examples contained in these materials.

 All information contained in these materials, including product data, diagrams and charts, represent information on products at the time of publication of these materials, and are subject to change by ISAHAYA Electronics Corporation without notice due to product improvements or other reasons. It is therefore recommended that customers contact ISAHAYA Electronics Corporation or an authorized ISAHAYA products distributor for the latest product information before purchasing a product listed herein.
- ISAHAYA Electronics Corporation products are not designed or manufactured for use in a device or system that is used under circumstances in which human life is potentially at stake. Please contact ISAHAYA Electronics Corporation or an authorized ISAHAYA products distributor when considering the use of a product contained herein for any specific purposes, such as apparatus or systems for transportation, vehicular, medical, aerospace, nuclear, or undersea repeater use. The prior written approval of ISAHAYA Electronics Corporation is necessary to reprint or reproduce in whole or in part these
- · If these products or technologies are subject to the Japanese export control restrictions, they must be exported under a license from the Japanese government and cannot be imported into a country other than the approved destination. Any diversion or re-export contrary to the export control laws and regulations of Japan and/or the country of destination is prohibited.
- Please contact ISAHAYA Electronics Corporation or an authorized ISAHAYA products distributor for further details on these materials or the products contained therein.



Power Module Division

6-41 Tsukuba, Isahaya, Nagasaki, 854-0065 Japan