

# **Common Mode Filters**

For automobile signal line

**ACT Series** 

ACT45L Type

ACT45L

[1812 inch]\* (Ethernet)

\* Dimensions Code JIS[EIA]

# REMINDERS FOR USING THESE PRODUCTS

Before using these products, be sure to request the delivery specifications.

# SAFETY REMINDERS

Please pay sufficient attention to the warnings for safe designing when using these products.

<ul> <li>The storage period is less than 12 months. Be sure to follow the storage conditions (Temperature: 5 to 40°C, Humidity: 10 to 75% R or less).</li> <li>If the storage period elapses, the soldering of the terminal electrodes may deteriorate.</li> </ul>
On not use or store in locations where there are conditions such as gas corrosion (salt, acid, alkali, etc.).
Before soldering, be sure to preheat components.  The preheating temperature should be set so that the temperature difference between the solder temperature and chip temperature does not exceed 150°C.
Soldering corrections after mounting should be within the range of the conditions determined in the specifications. If overheated, a short circuit, performance deterioration, or lifespan shortening may occur.
When embedding a printed circuit board where a chip is mounted to a set, be sure that residual stress is not given to the chip due to the overall distortion of the printed circuit board and partial distortion such as at screw tightening portions.
Self heating (temperature increase) occurs when the power is turned ON, so the tolerance should be sufficient for the set thermal design.
Carefully lay out the coil for the circuit board design of the non-magnetic shield type.  A malfunction may occur due to magnetic interference.
Use a wrist band to discharge static electricity in your body through the grounding wire.
On not expose the products to magnets or magnetic fields.
On not use for a purpose outside of the contents regulated in the delivery specifications.
The products listed on this catalog are intended for use in general electronic equipment (AV equipment, telecommunications equipment, home appliances, amusement equipment, computer equipment, personal equipment, office equipment, measurement equipment, industrial robots) under a normal operation and use condition.  The products are not designed or warranted to meet the requirements of the applications listed below, whose performance and/or quality require a more stringent level of safety or reliability, or whose failure, malfunction or trouble could cause serious damage to
society, person or property.  If you intend to use the products in the applications listed below or if you have special requirements exceeding the range or condition

- (1) Aerospace/Aviation equipment
- (2) Transportation equipment (electric trains, ships, etc.)

set forth in the each catalog, please contact us.

- (3) Medical equipment
- (4) Power-generation control equipment
- (5) Atomic energy-related equipment
- (6) Seabed equipment
- (7) Transportation control equipment

- (8) Public information-processing equipment
- (9) Military equipment
- (10) Electric heating apparatus, burning equipment
- (11) Disaster prevention/crime prevention equipment
- (12) Safety equipment
- (13) Other applications that are not considered general-purpose applications

When designing your equipment even for general-purpose applications, you are kindly requested to take into consideration securing protection circuit/device or providing backup circuits in your equipment.



# **Common Mode Filters**

# For automobile signal line

Product compatible with RoHS directive
Halogen-free
Compatible with lead-free solders
AEC-Q200

# **Overview of ACT45L Type**

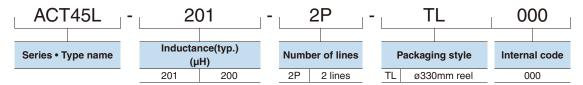
#### **FEATURES**

- OWhen mounting, the terminal and winding tape splicing part do not fuse.
- ACT45L for Ethernet, which uses our unique technology, is a product that can realize higher-level Scd21 mode conversion characteristics while maintaining a high L-value of 200µH.

#### APPLICATION

Ethernet system.

#### PART NUMBER CONSTRUCTION



### ■ OPERATING TEMPERATURE RANGE, PACKAGE QUANTITY, PRODUCT WEIGHT

	Temperat	ure range	Package quantity	Individual weight
Туре	Operating Storage temperature*			
	(°C)	(°C)	(pieces/reel)	(g)
ACT45L	-40 to +105	-40 to +105	2,500	0.2

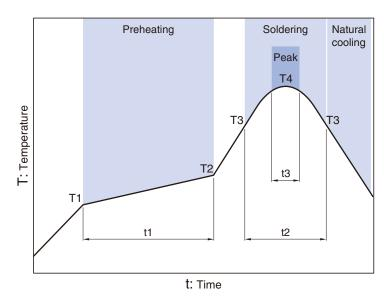
<sup>\*</sup> The Storage temperature range is for after the circuit board is mounted.

RoHS Directive Compliant Product: See the following for more details related to RoHS Directive compliant products. http://product.tdk.com/en/environment/rohs/

O Halogen-free: Indicates that CI content is less than 900ppm, Br content is less than 900ppm, and that the total CI and Br content is less than 1500ppm.



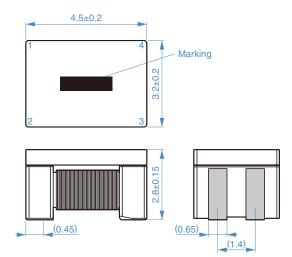
## ■ RECOMMENDED REFLOW PROFILE



Preheating		Soldering	Soldering		Peak		
Temp.		Time	Temp.	Time	Temp.	Time	
T1	T2	t1	Т3	t2	T4	t3	
150°C	180°C	60 to 120s	230°C	40s max.	245°C	5s	



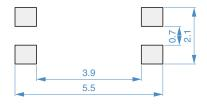
## ■SHAPE & DIMENSIONS





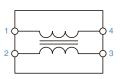
Dimensions in mm

## ■ RECOMMENDED LAND PATTERN



Dimensions in mm

## **CIRCUIT DIAGRAM**



No polarity



## **ELECTRICAL CHARACTERISTICS**

### **CHARACTERISTICS SPECIFICATION TABLE**

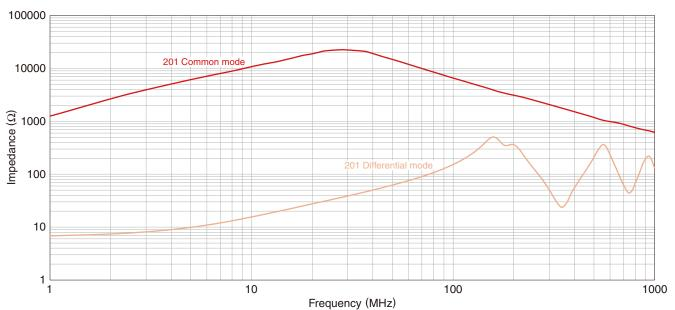
Common mode inductance	DC resistance	Rated current	Insulation resistance	Rated voltage	Part No.
[100kHz]					
(μH)+60/–20μH	( $\Omega$ )max.	(mA)max.	(M $\Omega$ )min.	(V)max.	
200	4.5	100	10	50	ACT45L-201-2P-TL000

#### O Measurement equipment

Measurement item	Product No.	Manufacturer
Common mode inductance	4294A	Agilent Technologies
DC resistance	4338A	Agilent Technologies
Insulation resistance	4339A	Agilent Technologies

<sup>\*</sup> Equivalent measurement equipment may be used.

#### **☐ IMPEDANCE VS. FREQUENCY CHARACTERISTICS**



#### O Measurement equipment

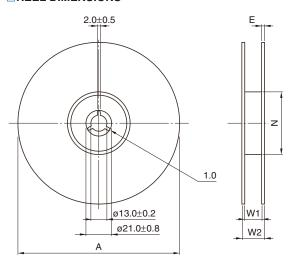
	• •
Product No.	Manufacturer
4294A	Agilent Technologies

 $<sup>\</sup>begin{tabular}{ll} * \ Equivalent measurement equipment may be used. \end{tabular}$ 



## **■PACKAGING STYLE**

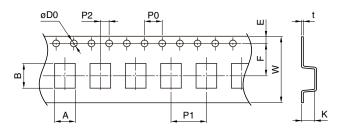
### **REEL DIMENSIONS**



Type	Α	W1	W2	N	Е
ACT45L	ø330±2	13.5±0.5	17.5±1	100±1	2 typ.

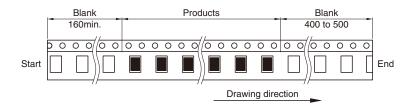
Dimensions in mm

### **TAPE DIMENSIONS**



Dimensions in mm

	Туре	Α	В	øD0	Е	F	P0	P1	P2	W	K	t
Α	ACT45L	3.6±0.1	4.9±0.1	1.55±0.05	1.75±0.1	5.5±0.05	4.0±0.1	8.0±0.1	2.0±0.05	12.0±0.2	3.05±0.1	0.3±0.05



Dimensions in mm