

AK5368192W 8,388,608 by 36 Bit CMOS Dynamic Random Access Memory

DESCRIPTION

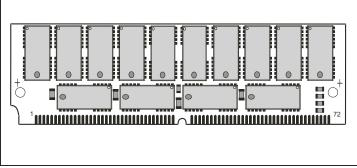
The Accutek AK5368192W high density memory module is a CMOS dynamic RAM organized in 8192K x 36 bit words. The module consists of sixteen standard 4 Meg x 4 DRAMs and eight 4 Meg x 1 DRAMs, each in plastic SOJ packages. The assembly has 14 drams mounted on the front side and 10 drams mounted on the back side of a printed circuit board in a 72 pad leadless SIM configuration.

This configuration allows socket-mounting of large quantities of memory in applications where high density and ease of inserting additional memory are important.

The operation of the AK5368192W is identical to sixteen $4M \times 4$ plus eight $4M \times 1$ Drams. There are four \overline{CAS} lines and four \overline{RAS} lines. On each bank of $4M \times 36$, independent byte control is accomplished by four \overline{CAS} lines. Each separate \overline{CAS} line controls two $4M \times 4$ Drams along with a $4M \times 1$ Dram with data in tied to data out to form a 9 bit byte. Two banks of 36 bits are controlled by the two pairs of \overline{RAS} lines. An eighteen bit data path can be produced by connecting $\overline{DQ_0}$ to $\overline{DQ_{18}}$, $\overline{DQ_1}$ to $\overline{DQ_{19}}$, etc. and alternately strobing $\overline{RAS_0}$ with $\overline{RAS_1}$ and $\overline{RAS_2}$ with $\overline{RAS_3}$.

FEATURES

- 8,388,608 x 36 bit organization
- 72 pad Single In-Line Module
- · Multiple CAS and RAS lines allow x18 or x36 bit widths
- · CAS-before-RAS, RAS-only or hidden refresh
- Power
 7.30 Watt Max Active (60nS)
 6.68 Watt Max Active (70 nS)
 252 mW Max Standby
- Operating free air temperature 0°C to 70°C



- · Single 5 Volt Power Supply
- · 2048 Refresh Cycles, 32 mSEC
- · Available in Fast Page Mode and Static Column mode versions
- · Available in leadless (W) or leaded Zip (Z) versions
- Downward compatible with AK5364096W through AK536256W sizes

EXAMPLES

AK5368192WP-70

 $8 {\rm Meg} \, x \, 36 \, {\rm CMOS} \, {\rm Dynamic} \, {\rm RAM}, \, {\rm SIM}, \, {\rm Page} \, {\rm Mode}, \, {\rm Commercial} \, 70 \, {\rm nSEC} \, \, {\rm Access} \, {\rm Time}$

ADDITIONAL OPTIONS AVAILABLE

 4 Meg x 36 version, drams on one side only Reference Part No. AK5364096W4096 Refresh Cycles, 64 mSEC available for all module sizes

PIN NOMENCLATURE

DQ0 - DQ35	Data In/Data Out
A ₀ - A ₁₀ , 2K Refresh	Address Inputs
A0 - A11, 4K Refresh	Address Inputs
$\overline{\text{CAS}}_0$ - $\overline{\text{CAS}}_3$	Column Address Strobe
RAS ₀ - RAS ₃	Row Address Strobe
WE	Write Enable
PD ₁ - PD ₄	Presence Detect
Vcc	5v Supply
Vss	Ground
NC	No Connect

MODULE OPTIONS

Leadless SIM: AK5368192W Leaded ZIP: AK5368192Z

PIN ASSIGNMENT

PIN#	SYMBOL	PIN#	SYMBOL	PIN#	SYMBOL	PIN#	SYMBOL
1	Vss	19	A10	37	DQ17	55	DQ12
2	DQ0	20	DQ4	38	DQ35	56	DQ30
3	DQ18	21	DQ22	39	VssV	57	DQ13
4	DQ1	22	DQ5	40	CAS0	58	DQ31
5	DQ19	23	DQ23	41	CAS2	59	Vcc
6	DQ2	24	DQ6	42	CAS3	60	DQ32
7	DQ20	25	DQ24	43	CAS1	61	DQ14
8	DQ3	26	DQ7	44	RAS0	62	DQ33
9	DQ21	27	DQ25	45	RAS1	63	DQ15
10	Vcc	28	A7	46	NC	64	DQ34
11	NC	29	A11	47	WE	65	DQ16
12	A0	30	Vcc	48	NC	66	NC
13	A1	31	A8	49	DQ9	67	PD1
14	A2	32	A9	50	DQ27	68	PD2
15	A3	33	RAS3	51	DQ10	69	PD3
16	A4	34	RAS2	52	DQ28	70	PD4
17	A5	35	DQ26	53	DQ11	71	NC
18	A6	36	DQ8	54	DQ29	72	Vss

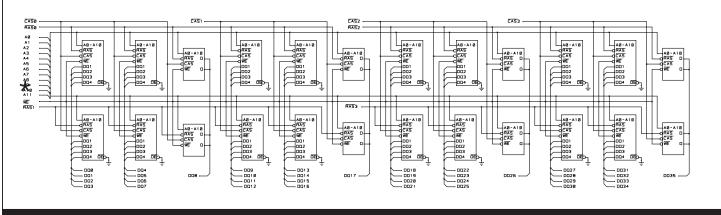
Presence Detect - 8 Meg x 36

	-60	-70
PD1	NC	NC
PD2	Vss	Vss
PD3	NC	Vss
PD4	NC	NC

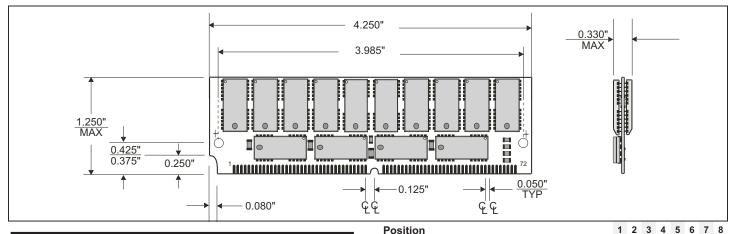
|--|

-60	-70
Vss	Vss
NC	NC
NC	Vss
NC	NC

FUNCTIONAL DIAGRAM



MECHANICAL DIMENSIONS



ORDER INFORMATION

PART NUMBER CODING INTERPRETATION

Pos	sition	1	2	3	4	5	6	7	8
1	Product								
	AK = Accutek Memory								
2	Туре								
	4 = Dynamic RAM 5 = CMOS Dynamic RAM								
	6 = Static RAM								
3	Organization/Word Width								
	1 = b y 1 16 = by 16								
	4 = by 4 32 = by 32								
	8 = by 8 36 = by 36 9 = by 9								
4	Size/Bits Depth								
	64 = 64K 4096 = 4 MEG								
	256 = 256K 8192 = 8 MEG								

The numbers and coding on this page do not include all variations available, but are shown as examples of the most widely used variations. Contact Accutek if other information is required.

16 MEG

16384

Position

Package Type

G = Single In-Line Package (SIP)

S = Single In-Line Module (SIM)

D = Dual In-Line Package (DIP)

W = .050 inch Pitch Edge Connect

Z = Zig-Zag In-Line Package (ZIP)

Special Designation

P = Page Mode

N = Nibble Mode

K = Static Column Mode

W = Write Per Bit Mode

V = Video Ram

Separator

- = Commercial 0°C to +70°C

M = Military Equivalent Screened

(-55°C to +125°C)

= Industrial Temperature Tested

(-45°C to +85°C)

X = Burned In

Speed (first two significant digits)

DRAMS **SRAMS**

8 8 nS 60 = 60 nS 70 = 70 nS 12 12 nS 80 = 80 nS 15 15 nS



1024 = 1 MEG

5 NEW PASTURE ROAD NEWBURYPORT, MA 01950-4040 PHONE: 978-465-6200 FAX: 978-462-3396 sales@accutekmicro.com Email: Internet: www.accutekmicro.com

Accutek reserves the right to make changes in specifications at any time and without notice. Accutek does not assume any responsibility for the use of any circuitry described; no circuit patent licenses are implied. Preliminary data sheets contain minimum and maximum limits based upon design objectives, which are subject to change upon full characterization over the specific operating conditions.