

#### Features

- Optical Output Power: 30mW
- Single Transverse Mode
- Can Type: *φ* 5.6

# 



#### Absolute Maximum Ratings

Item	Symbol	Absolute Maximum Ratings	Unit
Optical Output Power	Ро	35	mW
LD Reverse Voltage	Vr(LD)	5	V
Storage Temperature	Tstg	-35 ~ 85	°C
Operating Case Temperature	Te	$-10 \sim 60$	°C

Initial Electrical/Optical Characteristics					(Tc=25°C, Po=30mW/CW)		
Item		Symbol	Min	Тур.	Max	Unit	
Optical Output Power		Ро	-	30	-	mW	
Peak Wavelength**		λp	400	408	415	nm	
Threshold Current		Ith	-	45	65	mA	
Operating Current		Іор	-	70	100	mA	
Slope Efficiency		η	0.7	1.2	1.8	W/A	
Operating Voltage		Vop	-	4.5	6	V	
FWHM Beam Divergence		θ//	5.0	8.0	11	deg.	
		θ⊥	19	23	27	deg.	
Emission Point Accuracy	Angle	$\Delta \theta //$	-	-	±2.5	deg.	
		$\Delta  heta ot$	-	-	±3	deg.	
	Position	ΔΧ, Υ, Ζ	-	_	±80	μm	

\*\*: FWHM < 1nm

All figures in this specification are measured by Nichia's method and may contain measurement deviations.

### NICHIA CORPORATION

HEAD OFFICE: P.O.BOX 6 ANAN, TOKUSHIMA-KEN 774-8601, JAPAN PHONE: +81-884-22-2311 FAX: +81-884-23-1802 http://www.nichia.co.jp

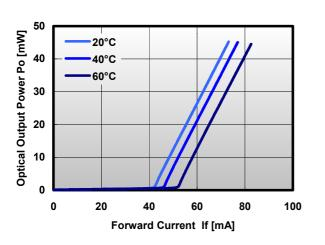
PHONE: +81-884-22-2311 FAX: +81-884-23-1802
CONTACT
TOKYO SALES DEPARTMENT OPTOELECTRONICS PRODUCTS DIV.: 13F TAMACHI CENTER BUILDING, 34-7, SHIBA 5-CHOME, MINATO-KU, TOKYO 108-0014, JAPAN PHONE: +81-3-3456-3108 FAX: +81-3-5440-7330 E-mail: laser@tokyo.nichia.co.jp



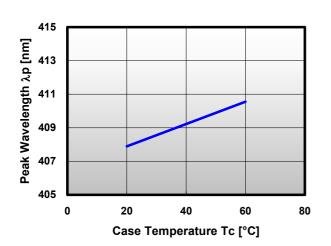
## **Product Guide**

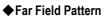
#### Typical Characteristics

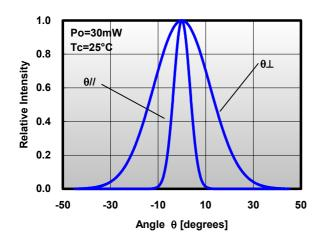
♦ Optical Output Power vs. Forward Current

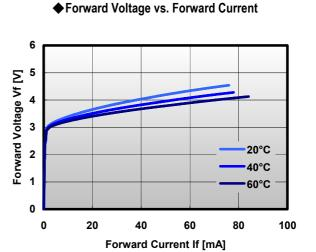


Peak Wavelength vs. Case Temperature

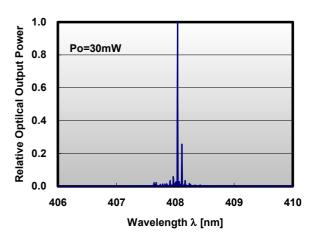


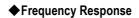


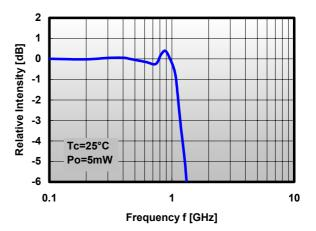




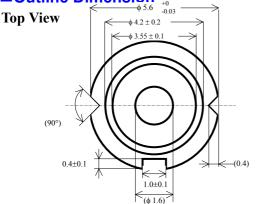


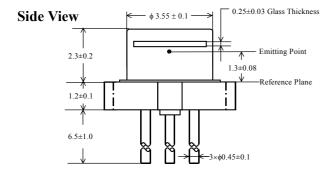






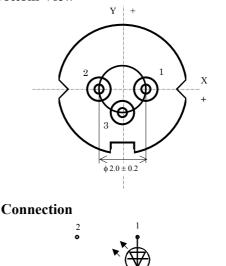






# Product Guide

**Bottom View** 



LD 1. LD Anode 2. NC 3. LD Cathode

\* This model does not have Photo Diode.

() are reference figures

#### Safety of Laser light

- Laser light can damage the human eye and the eyes of animals. Do not look at any laser light directly or through any optical lens. When handling a laser diode, do not look directly at the light generated by it. Wear appropriate safety glasses to prevent light from entering the eye by reflection off of another surface.
- Nichia LDs are classified in Class 3B of IEC60825-1 and 21 CFR Part 1040.10 Safety Standards. It is absolutely necessary to take overall safety measures against User's modules, equipment and systems into which Nichia LDs are incorporated and/or integrated.



#### **Operating method**

• Laser diodes are to change forward voltage and light output power due to the fluctuation in temperature etc. They have some tendency to gradually increase electric current necessary to keep the output power constant during their operation. When precise optical output control is required, it is recommended to use an external photo diode to monitor output power and use APC (Automatic Power Control) function in the operating circuit.

#### **Cautions on LD handling**

- Static Electricity and surge damage the LDs. It is recommended to use a wrist strap or anti-electrostatic glove when handling the Product.
- Nichia LDs described in this brochure are intended to be used for ordinary electronic equipment (such as office equipment, communications equipment, measurement instruments and household appliances). Consult Nichia's sales staff in advance for information on the applications in which exceptional quality and reliability are required, particularly when the failure or malfunction of the LDs may directly jeopardize life or health (such as for airplanes, aerospace, submersible repeaters, nuclear reactor control systems, automobiles, traffic control equipment, life support systems and safety devices).
- The specifications of the Product may be modified for improvement without prior notice. The formal specifications must be exchanged and signed by both parties before a user starts mass production.
- Strictly prohibited are reverse engineering and disassembly concerning, but not limited to, structure and composition of the Product.
- Caution-use of controls or adjustments or performance of procedures other than those specified herein may result in hazardous radiation exposure.