# Keysight Technologies i3070 Series 5i Inline In-Circuit Test Systems Data Sheet





## Introduction

The Keysight i3070 Series 5i Inline In-Circuit Test (ICT) systems are designed to bring you all the industry-leading ICT technologies into your fully automated manufacturing line.

The latest i3070 Series 5i offers a lean option which is slimmer than ever, reducing floor space needs by 56% compared with the classic i3070 standalone solution. Despite a smaller form factor, this lean model supports bigger board sizes.

The i3070 Series 5i lean option also features a built-in bypass conveyor which can transport printed circuit board assemblies to the adjacent ICT system or other test station. This removes the need for an exterior link conveyor, saving more precious footprint.

Built to stringent specifications for SMEMA compatibility, this solution can be easily integrated into your existing SMT lines. What's more, the new i3070 Series 5i lean option comes with changeable conveyor flow directions, making it easy to be integrated into different SMT lines.

### Keysight i3070 Series 5i Inline ICT

- Full suite of award-winning Keysight ICT solutions
- Short-wire fixturing technology ensures transportability, repeatability and stability
- Innovative design ensures easy maintenance and fixture change
- Full automation capabilities reduce labor costs in today's competitive labor market where retention of experienced line operators is becoming a challenge.
- Single point of contact for your ICT solution, versus customized automation requiring liaison with different test and automation vendors.
- Excellent ROIC protection, as the heart of your existing i3070 system, the module cards (e.g. pincards and ASRU N card) can be migrated into the inline system.
- Reduced human contact to minimize contamination and ESD damages to the assemblies.

### Deployment options for the i3070 Series 5i

The Series 5i can be deployed in island mode or inline mode, depending on your automation test strategy and cycle time requirements. Refer to Figures 1 and 2 for examples of these two common SMT layouts.




Figure 1. Island mode deployment of the i3070 Series 5i

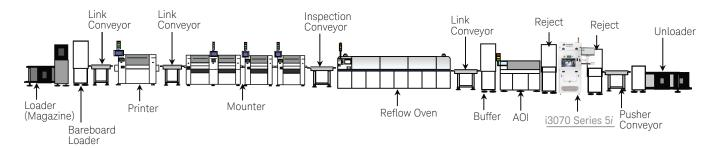


Figure 2. Inline mode deployment of the i3070 Series 5i

## Award-winning ICT Solutions

At the core of the i3070 Series 5i is Keysight's powerful new analog stimulus and response unit (ASRU N), which offers unsurpassed test throughput and coverage for today's complex PCBAs.

The i3070 Series 5i comes with the latest software, which means you will benefit from the award-winning technologies within the same system:

Cover-Extend Technology – Enables tests for PCBAs which would otherwise be inaccessible using traditional ICT probing methods.

Throughput Multiplier – Boosts test throughput with Keysight's patented Throughput Multiplier, which lets you test multiple boards simultaneously. This eliminates redundant test generation and debug, saving you time and money.

Autodebug – Slashes debug time from three days to four hours or less!

AutoOptimizer - Optimizes test times for repeated tests with a click of a button, reducing the test times by 10 to 50 percent per test.

Keysight Utility Card – Allows easy plug-in of third-party test modules for flash programming, boundary scan and LED tests, thus enhancing ROIC of your i3070 system!



# Easy maintenance and fixture change

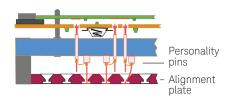


The i3070 Series 5i is designed with ease of use in mind for the busy line operator and test engineer. The card cage is mounted on heavy-duty slides, and can be easily pulled out to facilitate replacement of module cards (refer to image on the left).

An ergonomically designed drawer unit enables fixtures to be easily loaded onto or unloaded from the test system. These features save both time and effort, especially for lines running a higher mix of products.

Furthermore, an array of tools like intelligent fixture identification, board orientation detection and test plan revision controls are available to help you develop best-in-class automation solutions.

#### Short-wire fixturing technology



Besides enhancing ease of use and maintenance, the i3070 Series 5i retains the popular and proprietary Keysight short-wire fixturing technology used in our stalwart Keysight i3070 systems. Short wire fixturing eliminates problems commonly found with long wire fixturing, such as noise and deterioration of test stability.

This translates into transportable, repeatable and stable tests on your i3070 Series 5i, even if you need to deploy tests halfway across the globe, or on different manufacturing sites.

Diagrammatic view of a simplate express fixture.

Specifications	Units	E9988E	E9988EL (Lean footprint)
Dimensions (excluding beacon and LCD panel)	mm	1206 (L) x 930 (W) x 1860 (H)	800 (L) x 1400 (W) x 1900 (H)
	inches	47.5 (L) x 36.6 (W) x 73.2 (H)	31.5 (L) x 55.1 (W) x 74.8 (H)
Number of test nodes		2592 maximum	
PCB size	mm	Min: 50 (L) x 60 (W), max: 350 (L) x 350 (W)	Min: 50 (L) x 60 (W), max: 410 (L) x 380 (W) <sup>1</sup>
	inches	Min: 2 (L) x 2.4 (W), max: 13.8 (L) x 13.8 (W)	Min: 2 (L) x 2.4 (W), max: 16.1 (L) x 15.0 (W) <sup>1</sup>
PCB thickness	mm	Min: 0.6, max: 4	
	inches	Min: 0.02, max: 0.16	
Maximum supportable PCB weight	kg	3	
	lb	6.6	
PCB edge support	mm	3	
	inches		12
Top-side (adjustable) & bottom side clearance	mm	Top: 90, bottom: 30	
	inches	Top: 3.5, bottom: 1.2	
Transport method & direction		Belt transfer, left to right or right to left (factory configured)	Belt transfer, left to right or right to left (User-configurable direction)
Transport speed m		Min: 100, max: 400	
	in/sec	Min: 3.9, max: 15.7	
Transport height		Min: 900², max: 1000	
	inches	Min: 35.42	, max: 39.4
Bottom fixture height	mm	Min: 75, max: 105 <sup>2</sup>	
	inches	Min: 2.9,	max: 4.1 <sup>2</sup>
PCB exchange time	sec	5 - 8	
Press force	kN	10	
	lbf	2,248	
Air pressure		500 to 700	
	psi	72.5 t	o 101.5
Power		3-phase, DELTA; supports 200-240 VAC	
		3-phase, WYE; supports 208-220 VAC	
		3-phase, WYE with neutral; supports 220/380	-240/415 VAC (Line-to-neutral/Line-to-line)

1. Maximum supported board size without secondary conveyor installed. If secondary conveyor is used, the maximum supportable board size is 350 mm (L) x 350 mm (W) or 13.8 in (L) x 13.8 in (W)

Transport height and bottom fixture height are related. If transport height is at a minimum of 900 mm or 35.4 in, then maximum fixture height is limited to 90 mm or 3.5 in. If bottom fixture height is at a maximum of 105 mm or 4.1 in, then the minimum transport height is limited to 915 mm or 36 in.

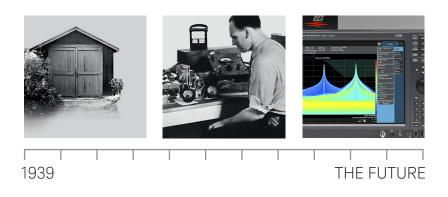
### Related Keysight literature and online references

Publication title	Pub number
Keysight Medalist i3070 Series 5 In-Circuit Test System – Data Sheet	5990-4344EN
Keysight In-Circuit Test Suite – Portfolio Brochure	5992-0423EN
Keysight Utility Card for In-Circuit Test – Data Sheet	5990-4411EN
Keysight Medalist i3070 LED Test – Technical Overview	5990-8680EN
Medalist i3070 In Circuit Test – Utilizing the most comprehensive Limited Access Solution on In Circuit Test – A Case Study	5990-3741EN
Keysight Medalist VTEP v2.0 Powered! With Cover-Extend Technology – Flyer	5989-8429EN
Overcoming Limited Access with Cover-Extend Technology at In-Circuit Test – Case Study	5990-4218EN
IEEE 1149.6 Standard Boundary Scan Testing on Keysight Medalist i3070 In Circuit Systems – White Paper	5990-3232EN

Related literature can be located on Keysight's i3070 In-Circuit Test Solutions web site at: www.keysight.com/find/i3070

## From Hewlett-Packard through Agilent to Keysight

For more than 75 years, we've been helping you unlock measurement insights. Our unique combination of hardware, software and people can help you reach your next breakthrough. Unlocking measurement insights since 1939.



myKeysight	<b>myKeysight</b> www.keysight.com/find/mykeysight A personalized view into the information most relevant to you.
Keysight Infoline	Keysight Infoline www.keysight.com/find/service Keysight's insight to best in class information management. Free access to your Keysight equipment company reports and e-library.
	Keysight Channel Partners

www.keysight.com/find/channelpartners Get the best of both worlds: Keysight's measurement expertise and product breadth, combined with channel partner convenience.

www.keysight.com/find/i3070inline

For more information on Keysight Technologies' products, applications or services, please contact your local Keysight office. The complete list is available at: www.keysight.com/find/contactus

#### Americas

Canada	(877) 894 4414
Brazil	55 11 3351 7010
Mexico	001 800 254 2440
United States	(800) 829 4444
Asia Pacific	
Australia	1 800 629 485

Au China 800 810 0189 Hong Kong 800 938 693 India 1 800 11 2626 0120 (421) 345 Japan 080 769 0800 Korea Malaysia 1 800 888 848 Singapore 1 800 375 8100 Taiwan 0800 047 866 Other AP Countries (65) 6375 8100

#### Europe & Middle East

Austria	0800 001122
Belgium	0800 58580
Finland	0800 523252
France	0805 980333
Germany	0800 6270999
Ireland	1800 832700
Israel	1 809 343051
Italy	800 599100
Luxembourg	+32 800 58580
Netherlands	0800 0233200
Russia	8800 5009286
Spain	800 000154
Sweden	0200 882255
Switzerland	0800 805353
	Opt. 1 (DE)
	Opt. 2 (FR)
	Opt. 3 (IT)

United Kingdom

(BP-02-10-16)

For other unlisted countries: www.keysight.com/find/contactus

0800 0260637



www.keysight.com/go/quality Keysight Technologies, Inc. DEKRA Certified ISO 9001:2015 Quality Management System

This information is subject to change without notice. © Keysight Technologies, 2013 - 2016 Published in USA, April 7, 2016 5991-2686EN www.keysight.com

