


ROITHNER LASERTECHNIK GmbH

1040 VIENNA AUSTRIA WIEDNER HAUPTSTRASSE 76 TEL. +43 I 586 52 43 -0, FAX. -44, OFFICE@ROITHNER-LASER.COM



QL65D6SA

TECHNICAL DATA



Red Laser Diode

Features

- InGaAIP laser diode
- Peak Wavelength: 650 nm
- Optical Ouput Power: 5 mW
- Package: 5.6 mm, with Photo Diode



Electrical Connection

Function	60.00
Function	3 1
D Cathode D Anode, PD Cathode D Anode	2
	D Anode, PD Cathode

Absolute Maximum Ratings ($T_C=25$ °C)

<u> </u>	•		
Item	Symbol	Value	Unit
Optical Output Power	P _O (CW)	7	mW
LD Reverse Voltage	V _R (LD)	2	V
PD Reverse Voltage	V _R (PD)	30	V
Operating Case Temperature	T _C	-10 +60	°C
Storage Temperature	T _{sta}	-40 +85	°C

Specifications (T_C=25°C)

Item		Symbol	Min.	Тур.	Max.	Unit			
Optical Specifications									
Optical Output Power (CW)		Po	-	5	-	mW			
Peak Wavelength		λ_{P}	650	655	660	nm			
FWHM Beam Divergence		Θ_{\parallel}	7.0	8.5	10.0	deg			
		$ heta_{\perp}$	26	28	32	deg			
Emission Point Accuracy	Angle	Δθ∥	-	ı	±1.5	deg			
	Angle	Δθ⊥	-	ı	±2.5	deg			
KINK		K-LI	-	ı	10	%			
Astigmatism		As	-	ı	10	μm			
Optical Distance		$\Delta X, \Delta Y, \Delta Z$	-	ı	±60	μm			
Electrical Specifications									
Threshold Current		I _{th}	-	30	45	mA			
Operating Current		l _{op}	-	40	55	mA			
Slope Efficiency		η	0.4	0.5	0.8	W/A			
Operating Voltage		V_{op}	-	2.2	2.6	V			
Monitor Current		I _m	0.1	0.2	0.5	mA			
PD Dark Current		I_D	-	5	10	nA			
PD Capacitance		Ct	-	-5	-10	pF			

The above specifications are for reference purpose only and subjected to change without prior notice.



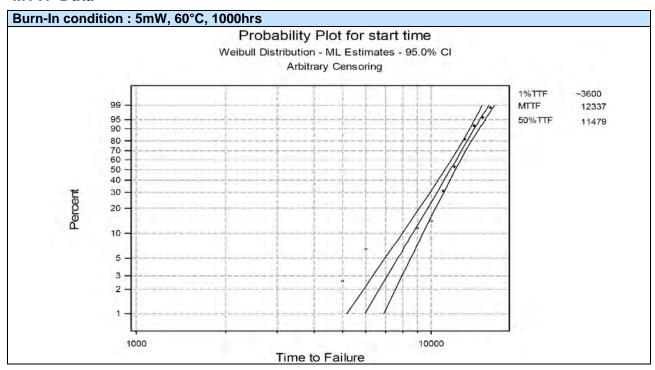
ROITHNER LASERTECHNIK GIRDH

WIEDNER HAUPTSTRASSE 76

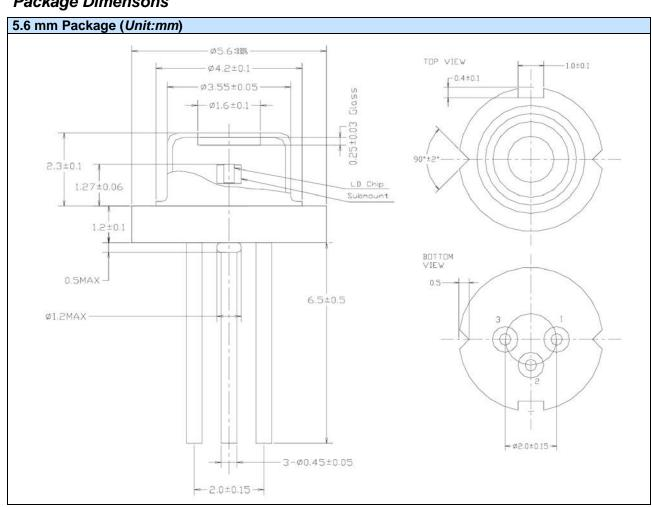
1040 VIENNA TEL. +43 I 586 52 43 -O, FAX. -44, OFFICE@ROITHNER-LASER.COM



MTTF Data



Package Dimensons





Safety of Laser light

Laser Light can damage the human eyes and skin. Do not expose the
eye or skin directly to any laser light and/or through optical lens. When
handling the LDs, wear appropriate safety glasses to prevent laser
light, even any reflections from entering to the eye. Focused laser
beam through optical instruments will increase the chance of eye
hazard.



Cautions

1. Operating methode

- This LD shall change its forward voltage requirement and optical ouput power according to temperature change. Also, the LD will require more operation current to maintain same ouput power as it degrades. In order to maintain output power, use of APC (Automatic Power Control) is recommended. Which use monitor feedback to adjust the operation current.
- Confirm that electrical spike current generated by switching on and off does not exceed the
 maximum operating current level specified herein above as absolute maximum rating. Also,
 employ appropriat countermeasures to reduce chattering and/or overshooting in the circuit.

2. Static Electricity

• Static electricity or electrical surges will reduce and degrade the reliability of the LDs. It is recommended to use a wrist trap or anti-electrostatic glove when handeling the product.

3. Absolute Maximum Rating

Active layer of LDs shall have high current density and generate high electric field during its
operation. In order to prevent excessive damage, the LD must be operated strictly below
absolute maximum rating.

