TCXO TG-5006CJ

Product name TG-5006CJ-20H 38.400000 MHz
Product Number / Ordering code X1G0041310011xx

Please refer to the 10.Packing information about xx (last 2 digits)

Output waveform Clipped sine wave Pb free / Complies with EU RoHS directive

Reference weight Typ.9.1mg

1.Absolute maximum ratings						
Parameter	Symbol	Min.	Тур.	Max.	Unit	Conditions / Remarks
Maximum supply voltage	V _{cc} -GND	-0.3	-	4	V	Vcc terminal
Storage temperature	T_stg	-40	-	90	°C	Storage as single product

2.Operating Conditions						
Parameter	Symbol	Min.	Typ.	Max.	Unit	Conditions / Remarks
Supply voltage	Vcc	1.7	-	3.3	V	GND = 0V
			-	-		-
Operating temperature	T_use	-30	25	85	٥C	-
Output load condition	Load_R	9	10	11	kΩ	-
	Load_C	9	10	11	pF	DC cut capacitor=0.01µF

DC-cut capacitor is not included in this TCXO. Please attach an external DC-cut capacitor (0.01 µF Min.) to the out pin.

 $(Vcc=1.8, 2.8, 3.0, 3.3 \text{ V}, Vc=1.65 \text{ V}, GND=0.0 \text{ V}, Load 10 k\Omega//10 pF(DC cut), T_use=+25°C)$

3.Frequency Characteristics						
Parameter	Symbol	Min.	Тур.	Max.	Unit	Conditions / Remarks
Output frequency	f0	1	38.4000	1	MHz	
Frequency tolerance	f_tol	-2.0	-	2.0	x10 ⁻⁶	T_use = +25°C, Reflow 2 times
		-	-	-		
Frequency /	f0-Tc	-0.5	-	0.5	x10 ⁻⁶	T_use = -30 °C to +85 °C
temperature characteristics		-	-	-		-
Frequency / load coefficient	f0-Load	-0.2	-	0.2	x10 ⁻⁶	10 kΩ // 10 pF +/- 10%
Frequency / voltage coefficient	f0-Vcc	-0.2	-	0.2	x10 ⁻⁶	Vcc +/- 5 %
Frequency slope	-	-	-	-	x10 ⁻⁶ / ⁰C	-
		-	-	-		-
		-	-	-		-
Frequency aging	f_age	-1.0	-	1.0	x10 ⁻⁶	1st year, T_use=25degC
		-	-	-		-
		-	-	-		-

^{*1} Include initial frequency tolerance and frequency deviation after reflow cycles.

 $(Vcc=1.8, 2.8, 3.0, 3.3 \text{ V}, Vc=1.65 \text{ V}, GND=0.0 \text{ V}, Load 10 k\Omega//10 pF(DC cut), T_use=+25°C)$

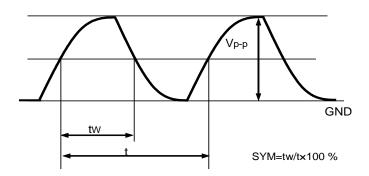
4.Electrical Characteristics						
Parameter	Symbol	Min.	Тур.	Max.	Unit	Conditions / Remarks
Current consumption	Icc	-	-	2	mA	T_Use = +25°C , 10 kΩ//10pF
Symmetry	SYM	40	-	60	%	GND Level
Output voltage	Vp-p	0.8	-	1.5	V	Peak to peak 10 kΩ//10pF +/- 10%
Harmonics	-	-	-	-8	dBc	-
		-	-	-		-
start up time	tosc	1	-	2.0	ms	Within 90% of final amp.
		1	-	2.0	ms	$\Delta F = +/- 1.0 \times 10-6$
Phase noise	L(f)	1	-	-82	dBc/Hz	Offset:10 Hz
		1	-	-108	dBc/Hz	Offset:100 Hz
		•	-	-130	dBc/Hz	Offset:1 kHz
		-	-	-145	dBc/Hz	Offset:10 kHz
		-	-	-148	dBc/Hz	Offset:100 kHz
		-	-	-148	dBc/Hz	Offset:1 MHz

^{*2} Measured in the elapse of 24 hours after reflow soldering.

^{*3} Vcc +/- 5% must be in operating supply voltage range (1.7 V to 3.47 V)

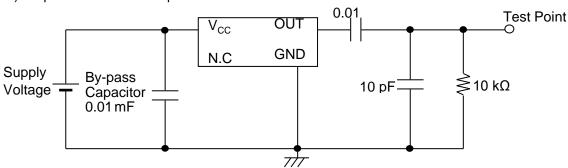
5. Timing chart

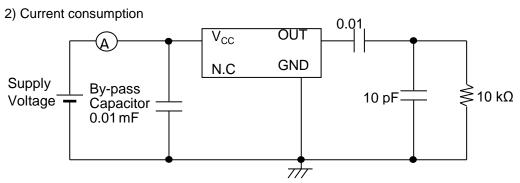
Output waveform (Clipped sine wave output)



6.Test circuit for TCXO

1) Output Load : 10 k Ω //10 pF





3) Conditions

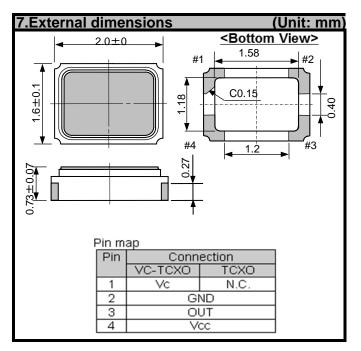
1. Oscilloscope: Impedance Min. 1 M Ω


Input capacitance Max. 10 pF Band width Min. 300 MHz

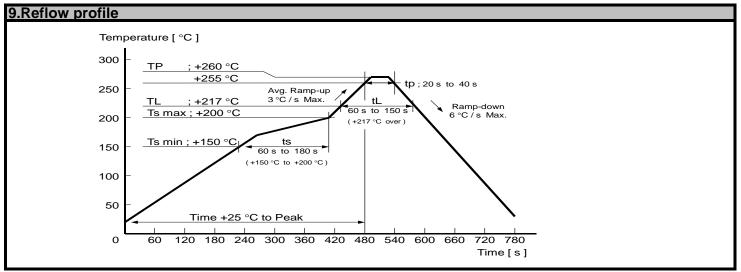
Impossible to measure both frequency and wave form at the same time.(In case of using oscilloscope's amplifier output, possible to measure both at the same time.)

- 2. Load_C includes probe capacitance.
- 3. A capacitor (By-pass:0.01 to 0.1 uF) is placed between V_{CC} and GND,and closely to TCXO.
- 4. Use the current meter whose internal impedance value is small.
- 5. Power Supply

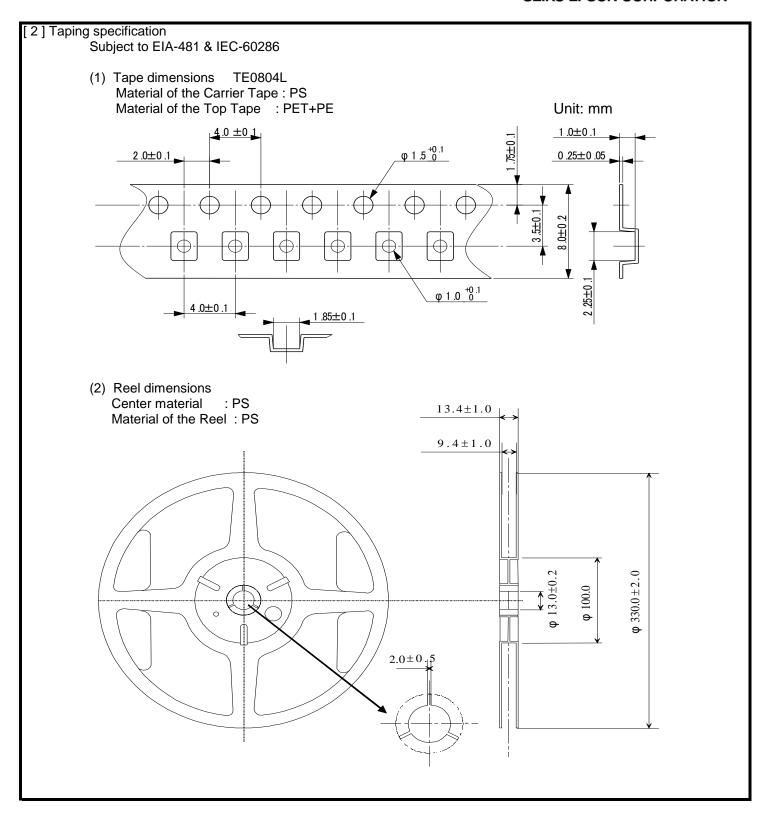
Impedance of power supply should be as low as possible.







10.Packing information [1] Product number last 2 digits code(xx) description			The recor		
	X1G0041	1310011xx			
	Code	Condition	Code	Condition	
	00	12000pcs / Reel	14	1000pcs / Reel	
	01	Any Q'ty vinyl bag(Tape cut)	15	2000pcs / Reel	
	11	Any Q'ty / Reel	16	3000pcs / Reel	



11.Handling precautions

Prior to using this product, please carefully read the section entitled "Precautions" on our Web site (http://www5.epsondevice.com/en/quartz/tech/precaution/) for instructions on how to handle and use the product properly to ensure optimal performance of the product in your equipment. Before using the product under any conditions other than those specified therein, please consult with us to verify and confirm that the performance of the product will not be negatively affected by use under such conditions.

In addition to the foregoing precautions, in order to avoid the deteriorating performance of the product, we strongly recommend that you DO NOT use the product under ANY of the following conditions:

- (1) Mounting the product on a board using water-soluble solder flux and using the product without removing the residue of the flux completely from the board. The residue of such flux that is soluble in water or water-soluble cleaning agent, especially the residues which contains active halogens, will negatively affect the performance and reliability of the product.
- (2) Using the product in any manner that will result in any shock or impact to the product.
- (3) Using the product in places where the product is exposed to water, chemicals, organic solvent, sunlight, dust, corrosive gasses, or other materials.
- (4) Using the product in places where the product is exposed to static electricity or electromagnetic waves.
- (5) Applying ultrasonic cleaning without advance verification and confirmation that the product will not be affected by such a cleaning process, because it may damage the crystal, IC and/or metal line of the product.
- (6) Touching the IC surface with tweezers or other hard materials directly.
- (7) Using the product under any other conditions that may negatively affect the performance and/or reliability of the product.
- (8) Using the product with power line ripple exceeding 50 mV(p-p) level.

Should any customer use the product in any manner contrary to the precautions and/or advice herein, such use

Notice

- · This material is subject to change without notice.
- · Any part of this material may not be reproduced or duplicated in any form or any means without the written permission of Seiko Epson.
- The information about applied data, circuitry, software, usage, etc. written in this material is intended for reference only.
 - Seiko Epson does not assume any liability for the occurrence of customer damage or infringing on any patent or copyright of a third party.
 - This material does not authorize the licensing for any patent or intellectual copyrights.
- · When exporting the products or technology described in this material, you should comply with the applicable export control laws and regulations and follow the procedures required by such laws and regulations.
- · You are requested not to use the products (and any technical information furnished, if any) for the development and/or manufacture of weapon of mass destruction or for other military purposes. You are also requested that you
 - would not make the products available to any third party who may use the products for such prohibited purposes.
- These products are intended for general use in electronic equipment. When using them in specific applications that require
 - extremely high reliability, such as the applications stated below, you must obtain permission from Seiko Epson in advance.
 - / Space equipment (artificial satellites, rockets, etc.)
 - / Transportation vehicles and related (automobiles, aircraft, trains, vessels, etc.)
 - / Medical instruments to sustain life
 - / Submarine transmitters
 - / Power stations and related
 - / Fire work equipment and security equipment
 - / Traffic control equipment
 - / And others requiring equivalent reliability.

Contact us

http://www5.epsondevice.com/en/contact/