Features/Benefits

- Momentary or latching options
- Reliable contact design
- 2, 4, and 6 pole configurations
- Long travel and extended life cycles

Typical Applications

- Appliances
- Audio and visual equipment
- Consumer electronics
- Industrial equipment



Specifications

CONTACT RATING: 0.3A @ 30 VDC

INITIAL CONTACT RESISTANCE: 30 m ohms max. INSULATION RESISTANCE: 100 M ohms min.

DIELECTRIC STRENGTH: 500 V AC (50-60 Hz) between open terminals and between the frame and terminal.

OPERATING LIFE: 10,000 cycles without load

OPERATING FORCE:

250 \pm 100 gf (2.45 \pm 0.98N) LOCK TRAVEL: 2 \pm 0.3 mm TOTAL TRAVEL: 3 \pm 0.3 mm

OPERATING TEMPERATURE: -20°C to 70°C

Materials

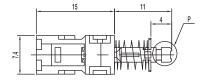
CASE: PC (UL 94HB)

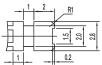
PLASTIC CLIP: POM (UL 94HB)

SPRING: SUS KNOB: POM

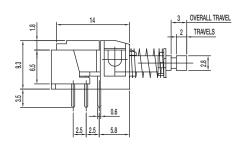
TERMINAL: Silver plated

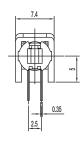
PB-22D01-L 2PDT LOCK / LATCHING



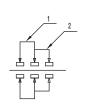


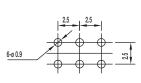






P DETAIL 2:1



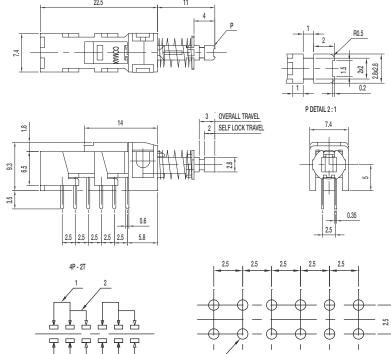


SCHEMATIC

PIERCING PLAN



PB-42D01-L 4PDT LOCK / LATCHING



12-Ø0.9

Specifications

CONTACT RATING: 0.3A @ 30 VDC

INITIAL CONTACT RESISTANCE: 30 m ohms max. INSULATION RESISTANCE: 100 M ohms min.

DIELECTRIC STRENGTH: 500 V AC (50-60 Hz) between open

terminals and between the frame and terminal.

OPERATING LIFE: 10,000 cycles without load

OPERATING FORCE: 280 ± 100 gf

LOCK TRAVEL: 2 ± 0.3 mm TOTAL TRAVEL: 3 ± 0.3 mm

OPERATING TEMPERATURE: -20°C to 70°C

Materials

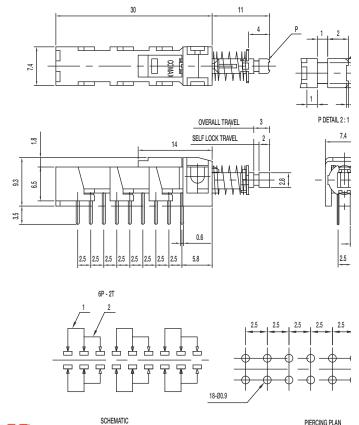
CASE: PC (UL 94HB)

PLASTIC CLIP: POM (UL 94HB)

SPRING: SUS KNOB: POM

TERMINAL: Silver plated

PB-62D01-L 6PDT LOCK / LATCHING



Specifications

CONTACT RATING: 0.3A @ 30 VDC

INITIAL CONTACT RESISTANCE: 30 m ohms max. INSULATION RESISTANCE: 100 M ohms min.

DIELECTRIC STRENGTH: 500 V AC (50-60 Hz) between open terminals and between the frame and terminal.

OPERATING LIFE: 10,000 cycles without load

OPERATING FORCE:

 $300 \pm 100 \text{ gf } (2.94 \pm 0.98 \text{N})$

LOCK TRAVEL: 2 ± 0.3 mm

TOTAL TRAVEL: 3 ± 0.3 mm

OPERATING TEMPERATURE: -20°C to 70°C

Materials

CASE: PC (UL 94HB)

PLASTIC CLIP: POM (UL 94HB)

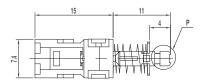
SPRING: SUS KNOB: POM

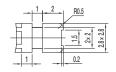
TERMINAL: Silver plated



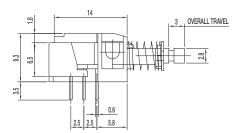
Dimensions are shown: mm Specifications and dimensions subject to change

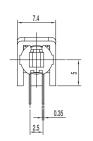
PB-22D01-F 2PDT NON-LOCK / MOMENTARY



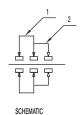


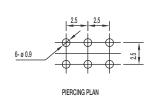
P DETAIL 2:1





2P — 2T





Specifications

CONTACT RATING: 0.3A @ 30 VDC

INITIAL CONTACT RESISTANCE: 30 m ohms max. INSULATION RESISTANCE: 100 M ohms min.

DIELECTRIC STRENGTH: 500 V AC (50-60 Hz) between open terminals and between the frame and terminal.

OPERATING LIFE: 10,000 cycles without load

OPERATING FORCE:

 $250 \pm 100 \text{ gf } (2.45 \pm 0.98\text{N})$ TOTAL TRAVEL: $3 \pm 0.3 \text{ mm}$

OPERATING TEMPERATURE: -20°C to 70°C

Materials

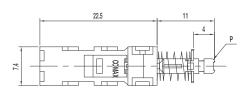
CASE: PC (UL 94HB)

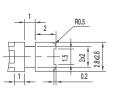
PLASTIC CLIP: POM (UL 94HB)

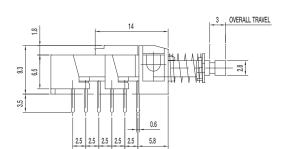
SPRING: SUS KNOB: POM

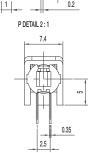
TERMINAL: Silver plated

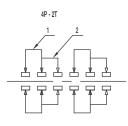
PB-42D01-F 4PDT NON-LOCK / MOMENTARY

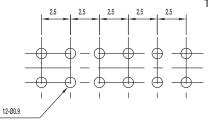












SCHEMATIC

PIERCING PLAN

Specifications

CONTACT RATING: 0.3A @ 30 VDC

INITIAL CONTACT RESISTANCE: 30 m ohms max. INSULATION RESISTANCE: 100 M ohms min.

DIELECTRIC STRENGTH: 500 V AC (50-60 Hz) between open

terminals and between the frame and terminal.

OPERATING LIFE: 10,000 cycles without load

OPERATING FORCE:

280 \pm 100 gf (2.477 \pm 0.98N) TOTAL TRAVEL: 3 \pm 0.3 mm

OPERATING TEMPERATURE: -20°C to 70°C

Materials

CASE: PC (UL 94HB)

PLASTIC CLIP: POM (UL 94HB)

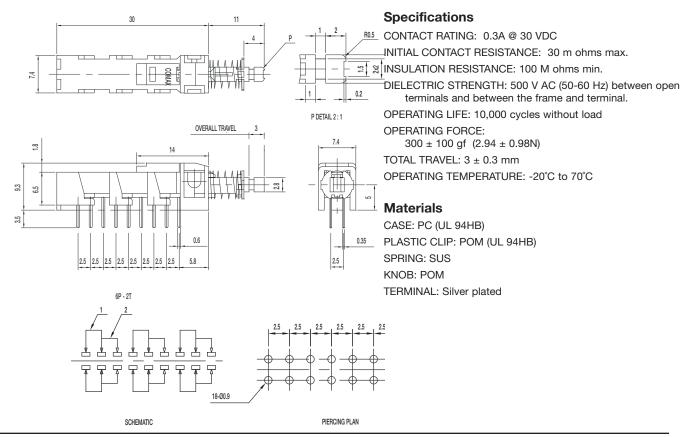
SPRING: SUS KNOB: POM

TERMINAL: Silver plated

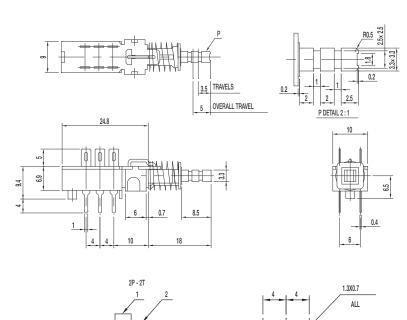


Dimensions are shown: mm Specifications and dimensions subject to change

PB-62D01-F 6PDT NON-LOCK / MOMENTARY



PB-22G02-L 2PDT LOCK/LATCHING



Specifications

CONTACT RATING: 1A @ 25 VDC

INITIAL CONTACT RESISTANCE: 30 m ohms max. INSULATION RESISTANCE: 100 M ohms min.

DIELECTRIC STRENGTH: 500 V AC (50-60 Hz) between open

terminals and between the frame and terminal.

OPERATING LIFE: 10,000 cycles without load

OPERATING FORCE:

 350 ± 150 gf $(3.43 \pm 1.47N)$ LOCK TRAVEL: 3.5 ± 0.3 mm TOTAL TRAVEL: 5 ± 0.3 mm

OPERATING TEMPERATURE: -20°C to 70°C

Materials

CASE: PC (UL 94HB) SPRING: SUS

KNOB: POM

TERMINAL: Silver plated

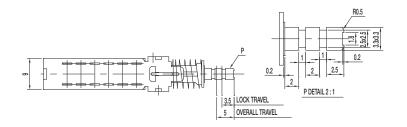


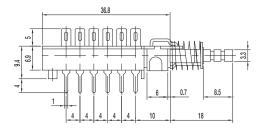
SCHEMATIC

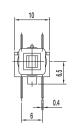
Dimensions are shown: mm Specifications and dimensions subject to change

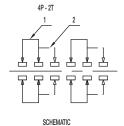
PIERCING PLAN

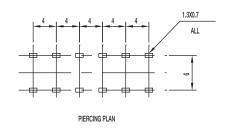
PB-42G02-L 4PDT LOCK / LATCHING











Specifications

CONTACT RATING: 1A @ 25 VDC

INITIAL CONTACT RESISTANCE: 30 m ohms max.

INSULATION RESISTANCE: 100 M ohms min.

DIELECTRIC STRENGTH: 500 V AC (50-60 Hz) between open

terminals and between the frame and terminal.

OPERATING LIFE: 10,000 cycles without load

OPERATING FORCE:

400 \pm 150 gf (3.92 \pm 1.47N) LOCK TRAVEL: 3.5 \pm 0.3mm TOTAL TRAVEL: 5 \pm 0.3 mm

OPERATING TEMPERATURE: -20°C to 70°C

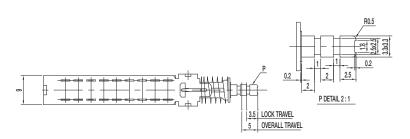
Materials

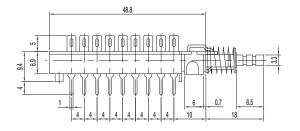
HOUSING: PC (UL 94HB)

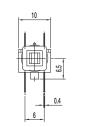
SPRING: SUS KNOB: POM

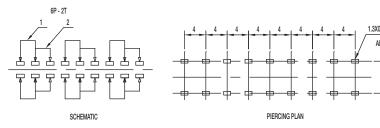
TERMINAL: Silver plated

PB-62G02-L DPDT LOCK/LATCHING









Specifications

CONTACT RATING: 1A @ 25 VDC

INITIAL CONTACT RESISTANCE: 30 m ohms max.

INSULATION RESISTANCE: 100 M ohms min.

DIELECTRIC STRENGTH: 500 V AC (50-60 Hz) between open terminals and between the frame and terminal.

OPERATING LIFE: 10,000 cycles without load

OPERATING FORCE:

450 ± 150 gf

LOCK TRAVEL: 3.5 ± 0.3 mm TOTAL TRAVEL: 5 ± 0.3 mm

OPERATING TEMPERATURE: -20°C to 70°C

Materials

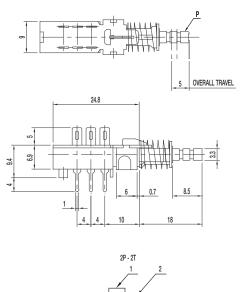
HOUSING: PC (UL 94HB)

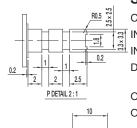
SPRING: SUS KNOB: POM

TERMINAL: Silver plated



PB-22G02-F DPDT NON-LOCK / MOMENTARY





Specifications CONTACT RATING: 1A @ 25 VDC INITIAL CONTACT RESISTANCE: 30 m ohms max. INSULATION RESISTANCE: 100 M ohms min. DIELECTRIC STRENGTH: 500 V AC (50-60 Hz) between open terminals and between the frame and terminal. OPERATING LIFE: 10,000 cycles without load

OPERATING FORCE: $350 \pm 150 \text{ gf } (3.43 \pm 1.47 \text{N})$ TOTAL TRAVEL: 5 ± 0.3 mm

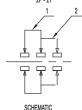
OPERATING TEMPERATURE: -20°C to 70°C

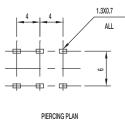
Materials

CASE: PC (UL 94HB) SPRING: SUS

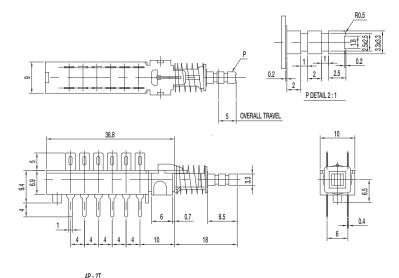
KNOB: POM

TERMINAL: Silver plated





PB-42G02-F 4PDT NON-LOCK / MOMENTARY





INITIAL CONTACT RESISTANCE: 30 m ohms max. INSULATION RESISTANCE: 100 M ohms min.

DIELECTRIC STRENGTH: 500 V AC (50-60 Hz) between open terminals and between the frame and terminal.

OPERATING LIFE: 10,000 cycles without load

OPERATING FORCE:

 $400 \pm 150 \text{ gf } (3.92 \pm 1.47 \text{N})$ TOTAL TRAVEL: 5 ± 0.3 mm

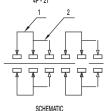
OPERATING TEMPERATURE: -20°C to 70°C

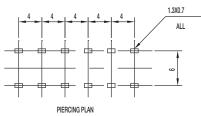
Materials

HOUSING: PC (UL 94HB)

SPRING: SUS KNOB: POM

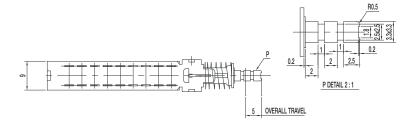
TERMINAL: Silver plated

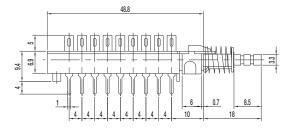


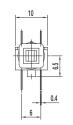


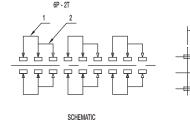


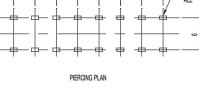
PB-62G02-F 6PDT NON-LOCK / MOMENTARY











Specifications

CONTACT RATING: 1A @ 25 VDC

INITIAL CONTACT RESISTANCE: 30 m ohms max.

INSULATION RESISTANCE: 100 M ohms min.

DIELECTRIC STRENGTH: 500 V AC (50-60 Hz) between open

terminals and between the frame and terminal.

OPERATING LIFE: 10,000 cycles without load

OPERATING FORCE:

 $450 \pm 150 \; gf \; (4.41 \pm 1.47N)$ TOTAL TRAVEL: $5 \pm 0.3 \; mm$

OPERATING TEMPERATURE: -20°C to 70°C

Materials

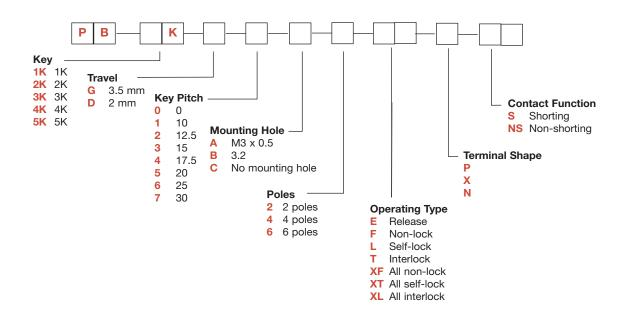
HOUSING: PC (UL 94HB)

SPRING: SUS KNOB: POM

TERMINAL: Silver plated

PB Multi-Key Series

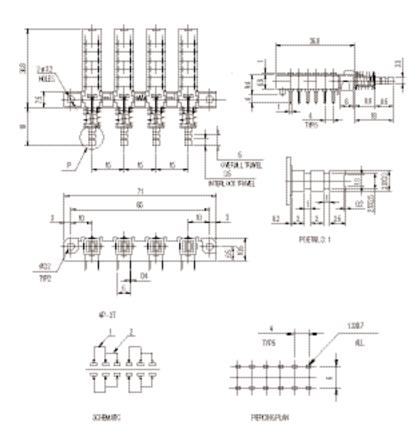






Dimensions are shown: mm Specifications and dimensions subject to change

PB Multi-Key Series



Specifications

CONTACT RATING: 0.3A @ 30 VDC

INITIAL CONTACT RESISTANCE: 30 m ohms max. INSULATION RESISTANCE: 100 M ohms min.

DIELECTRIC STRENGTH: 500 V AC (50-60 Hz) between open terminals and between the frame and terminal.

OPERATING LIFE: 10,000 cycles without load

OPERATING FORCE:

250 \pm 100 gf (2.45 \pm 0.98N) TOTAL TRAVEL: 3 \pm 0.3 mm

OPERATING TEMPERATURE: -20°C to 70°C

Materials

CASE: PC (UL 94HB)

PLASTIC CLIP: POM (UL 94HB)

SPRING: SUS KNOB: POM

TERMINAL: Silver plated

