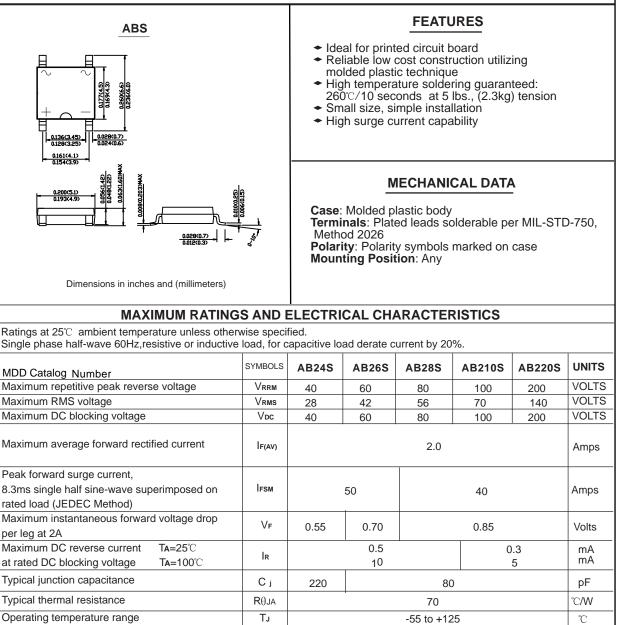


AB24S THRU AB220S

SINGLE PHASE GLASS PASSIVATED BRIDGE RECTIFIERS

-55 to +150

Voltage Range - 40 to 200 Volts Current - 2.0 Ampere



NOTE:1.Measured at 1MHz and applied reverse voltage of 4 V D.C.

storage temperature range

2.Mounted on glass epoxy PC board with 4 X (5X5mm) copper pad.



°C

Тѕтс

RATINGS AND CHARACTERISTIC CURVES AB24S THRU AB220S

Fig.1 Forward Current Derating Curve

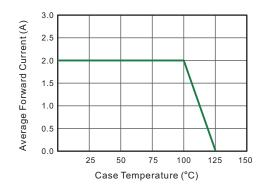
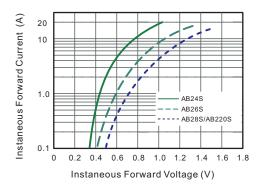
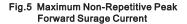


Fig.3 Typical Forward Characteristic





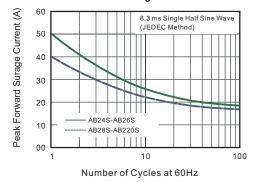


Fig.2 Typical Reverse Characteristics

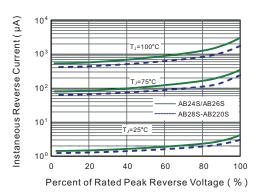


Fig.4 Typical Junction Capacitance

