

# **SPECIFICATION**

- Part No. : **TLS.20.1F11**
- Description : Shockwave 450-470MHz Permanent Mount External Antenna N Type(M) connector
- Features : CDMA 450-470MHz with 41% efficiency Mechanically robust for indoor/outdoor applications Height: 79.45mm(3.13") ; Diameter : 42mm(1.65") IP67 and IP69K Waterproof N type(M) connector

**RoHS** Compliant







### **1. Introduction**

The Shockwave TLS.20.1F11 is a mechanically robust, waterproof, external antenna operating at 450-470MHz with 1 meter of low loss CFD-200 and SMA(M) connector. It has been designed to be used on a Ground Plane. Common applications are, for instance:

- Public safety
- Smart meters
- Mesh networks
- Transportation

The antenna has greater than 41% efficiency and -1.38 dBi peak gain within the application band on a 30x30 cm ground plane. Stable radiation patterns over low angles provide consistent gain in the horizontal plane, meaning that it is especially suitable for mesh networks or hot spots.

A unique indent tab on the base of the antenna allows a wrench to be used to solidly lock the antenna on top of its mounting location, where an N type female connector juts out from a metal panel. Waterproof O-rings around the bottom base prevent water from leaking under the antenna.

The TLS.20 antenna is IP67 waterproof and IP69K resistant against high pressure water jets in commercial cleaning environments, which makes the antenna ideal for 450-470MHz applications in harsh outdoor environments.

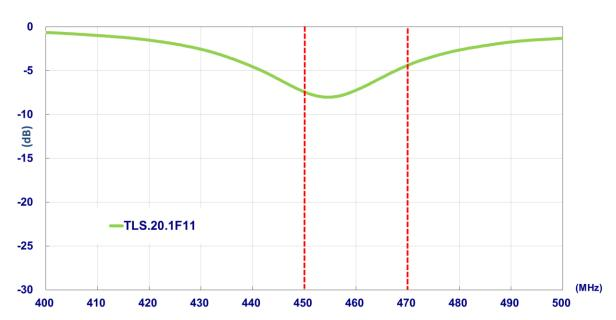


# 2. Specification

	ELECTRICAL		
Operation Band	CDMA450		
Operation Frequency(MHz)	450	460	470
	On 30 x 30 cm ground plane		
Efficiency (%)	41.61	50.58	50.76
Peak Gain (dBi)	-2.25	-1.38	-1.39
Average Gain (dBi)	-3.80	-2.96	-2.94
Return Loss (dB)	< -3		
Impedance	50 Ω		
Polarization	Vertical		
Radiation Property	Omni-Directional		
Max Input Power	100 W		
MECHANICAL			
Dimension (mm)	Height: 79.45mm (3.13") ; Diameter :		
Connector	42mm(1.65")		
Connector	N type (M) Housing: UV Resistant ABS,		
Material	Base: Nickel Plated Zinc Alloy		
Weight (g)	130		
Rec. Torque for Mounting	4.018 N.m		
Max. Torque for Mounting	9.8 N.m		
ENVIRONMENTAL			
Waterproof Rating	IP67 and IP69K		
	-40°C to 85°C		
Operation Temperature		-40°C to 85°C	

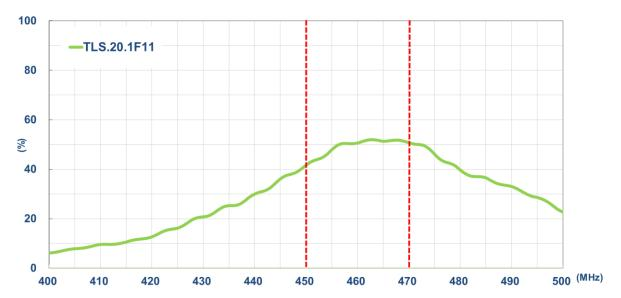


### **3. Antenna Characteristics**

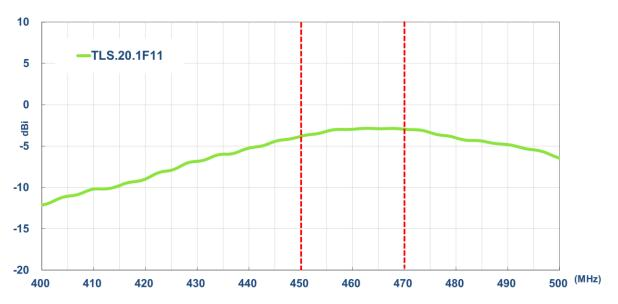


#### 3.1. Return Loss

### **3.2. Efficiency**

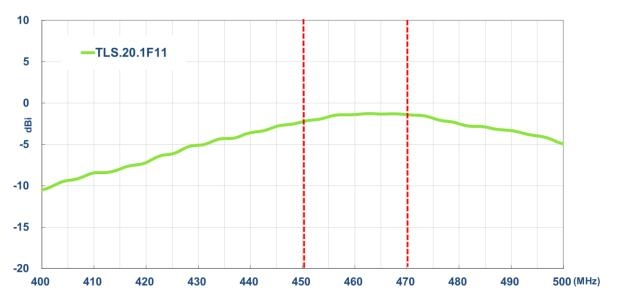






### 3.3. Average Gain

#### 3.4. Peak Gain






### 4. Antenna Radiation Pattern

### 4.1. Measurement Setup

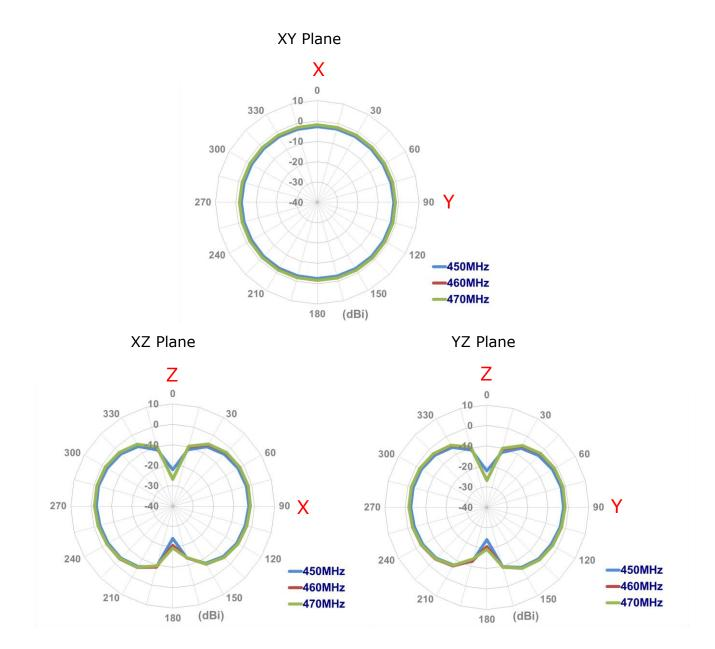
The TLS.20 antenna is tested in a CTIA certified ETS-Lindgren Anechoic Chamber. The

test setup is shown below.



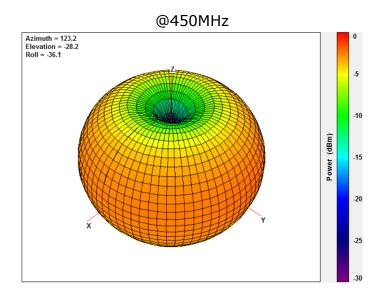


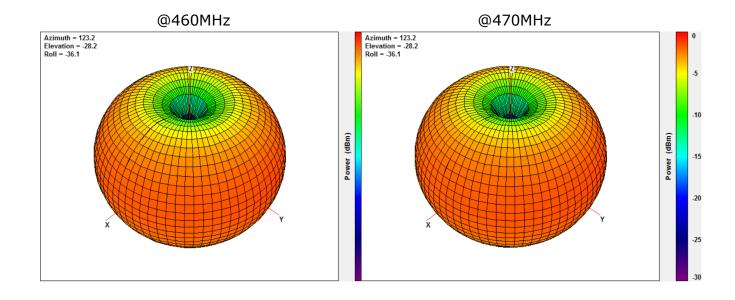
#### 4.2. 2D Radiation Pattern





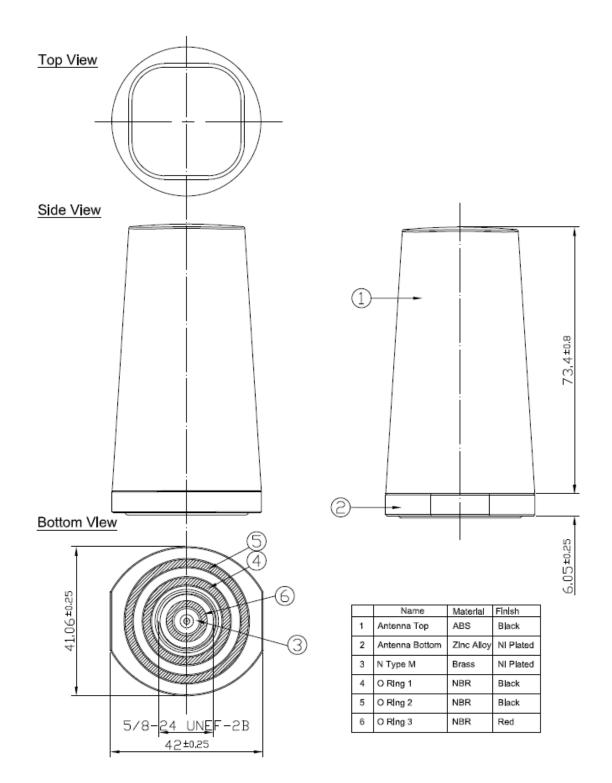
#### 4.3. 3D Radiation Pattern







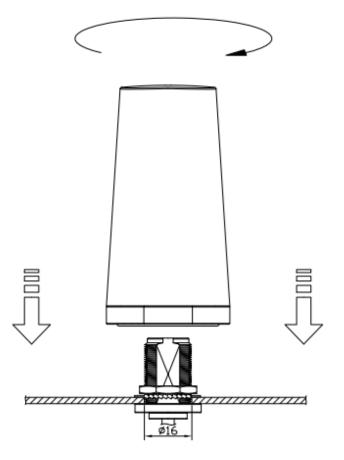
## 5. Mechanical Drawing (Unit: mm)



Unit : mm



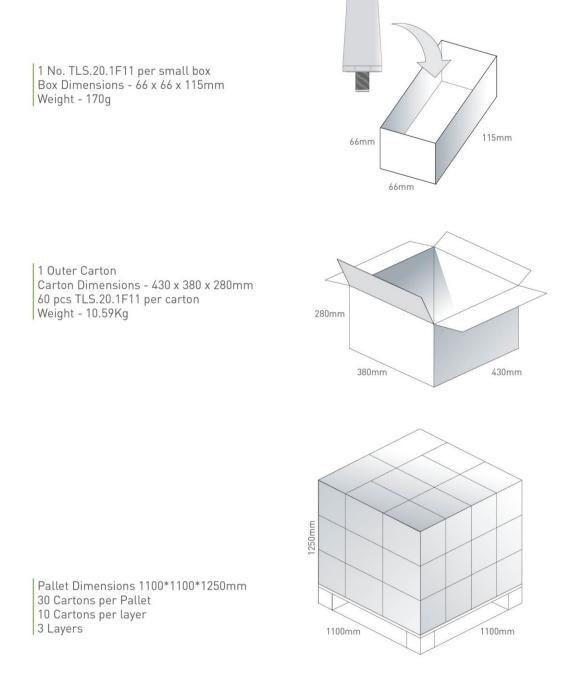
### 6. Installation



Recommended torque for mounting is 4.018 N.m or 41 kgf.cm Maximum torque for mounting is 9.8 N.m or 100 kgf.cm



### 7. Packaging



Taoglas makes no warranties based on the accuracy or completeness of the contents of this document and reserves the right to make changes to specifications and product descriptions at any time without notice. Taoglas reserves all rights to this document and the information contained herein.

Reproduction, use or disclosure to third parties without express permission is strictly prohibited.

Copyright © Taoglas Ltd.