

Multilayer Ceramic Chip Capacitors

CGA3E3X7R1H474K080AB



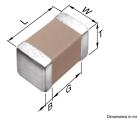






TDK item description CGA3E3X7R1H474KT****

Applications	Automotive Grade	
Feature	General General (Up to 50V) AEC-Q200 AEC-Q200	
Series	CGA3(1608) [EIA 0603]	
Status	Production	



	Size
Length(L)	1.60mm ±0.10mm
Width(W)	0.80mm ±0.10mm
Thickness(T)	0.80mm ±0.10mm
Terminal Width(B)	0.20mm Min.
Terminal Spacing(G)	0.30mm Min.
Recommended Land Pattern (PA)	0.70mm to 1.00mm(Flow Soldering)
necommended Land Pattern (PA)	0.60mm to 0.80mm(Reflow Soldering)
Recommended Land Pattern (PB)	0.80mm to 1.00mm(Flow Soldering)
neconinencea Lana i accent (FB)	0.60mm to 0.80mm(Reflow Soldering)
Recommended Land Pattern (PC)	0.60mm to 0.80mm(Flow Soldering)
neconinenced Land Fattern (FC)	0.60mm to 0.80mm(Reflow Soldering)

	Electrical Characteristics	
Capacitance	470nF ±10%	
Rated Voltage	50VDC	
Temperature Characteristic	X7R(±15%)	
Dissipation Factor (Max.)	5%	
Insulation Resistance (Min.)	1063ΜΩ	

	Other
Soldering Method	Wave (Flow)
Soldering Method	Reflow
AEC-Q200	Yes
Packing	Punched (Paper)Taping [180mm Reel]
Package Quantity	4000pcs

[!] Images are for reference only and show exemplary products.

[!] This PDF document was created based on the data listed on the TDK Corporation website.

[!] All specifications are subject to change without notice.

CGA3E3X7R1H474K080AB

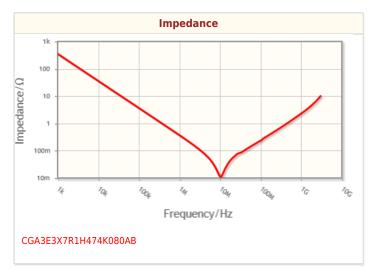


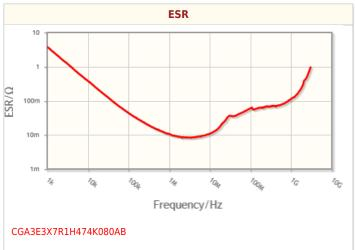


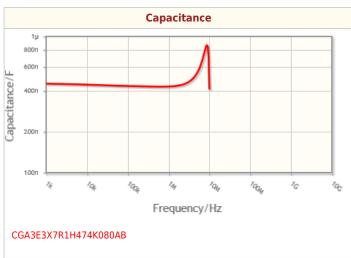


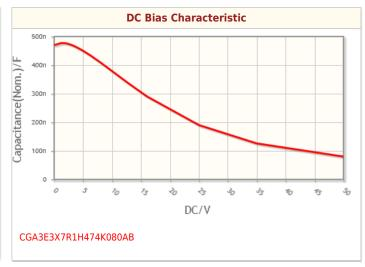


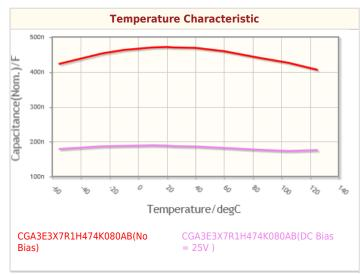
Characteristic Graphs(This is reference data, and does not guarantee the products characteristics.)

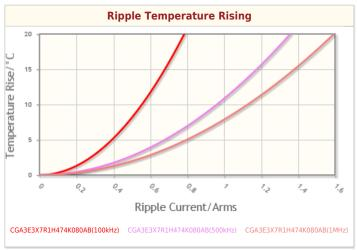












[!] Images are for reference only and show exemplary products.

[!] This PDF document was created based on the data listed on the TDK Corporation website.

[!] All specifications are subject to change without notice.

CGA3E3X7R1H474K080AB

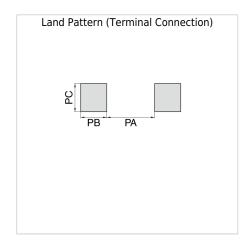








Associated Images



[!] This PDF document was created based on the data listed on the TDK Corporation website.

[!] All specifications are subject to change without notice.