MPN1xxx-12 Series



Broadband, Mesa Beam Lead PIN Diodes

Rev. V2

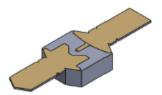
Features

- · Fast Switching Speed
- Low Capacitance
- Low Resistance
- Rugged Construction
- RoHS* Compliant

Description

The MPN1xxx-12 Series beam lead PIN diodes features a unique glass and beam construction which allows for mechanical strength and stability during assembly. They are designed for low resistance, low capacitance and fast switching time.

The mesa beam lead PINs are suitable for microstrip or stripline circuits and for circuits requiring high isolation from series mounted diodes as in broadband multi-throw switches, phase shifters, attenuators, limiters and modulators.



Beam Lead Chip

Electrical Specifications: $T_A = +25$ °C

Part Number	Voltage Breakdown (V _B)	Junction Capacitance (C _J)	Series Resistance (R _S)		Lifetime (T _L)	Switching Time (T _S)
	10 μΑ	-10 V, 1 MHz	10 mA, 1 GHz	50 mA, 1 GHz	I _F = 10 mA, I _R = 6 mA	20% - 80%
	V	pF	Ω		ns	ns
	(Min.)	(Max.)	(Max.)	(Max.)	(Typ.)	(Max.)
MPN1000-12	100	0.020	6.5	4.0	80	5
MPN1001-12	100	0.027	6.0	3.5	80	5
MPN1002-12	100	0.030	5.5	3.2	80	5
MPN1003-12	100	0.035	5.0	2.9	80	5
MPN1004-12	100	0.040	5.0	2.7	80	5
MPN1005-12	100	0.048	5.0	2.5	80	5
MPN1006-12	100	0.055	4.0	2.3	80	5
MPN1007-12	100	0.065	4.0	2.1	80	5
MPN1100-12	50	0.025	6.0	3.7	50	3
MPN1101-12	50	0.030	5.0	3.5	50	3
MPN1102-12	50	0.040	4.5	2.9	50	3
MPN1103-12	50	0.060	4.0	2.5	50	3



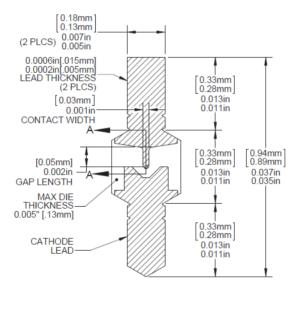
Broadband, Mesa Beam Lead PIN Diodes

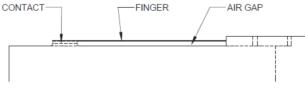
Rev. V2

Absolute Maximum Ratings^{1,2}

Parameter	Absolute Maximum		
DC Power Dissipation	250 mW		
Operating Temperature	-55°C to +150°C		
Storage Temperature	-65°C to +200°C		
Typical Lead Strength	6 grams		

Outline Drawing (CS12)





SECTION A-A RIGTH SIDE SCALE 768 : 1

Topside to be protected with polyimide coating. Removed from visual reference.

MPN1xxx-12 Series



Broadband, Mesa Beam Lead PIN Diodes

Rev. V2

MACOM Technology Solutions Inc. All rights reserved.

Information in this document is provided in connection with MACOM Technology Solutions Inc ("MACOM") products. These materials are provided by MACOM as a service to its customers and may be used for informational purposes only. Except as provided in MACOM's Terms and Conditions of Sale for such products or in any separate agreement related to this document, MACOM assumes no liability whatsoever. MACOM assumes no responsibility for errors or omissions in these materials. MACOM may make changes to specifications and product descriptions at any time, without notice. MACOM makes no commitment to update the information and shall have no responsibility whatsoever for conflicts or incompatibilities arising from future changes to its specifications and product descriptions. No license, express or implied, by estoppels or otherwise, to any intellectual property rights is granted by this document.

THESE MATERIALS ARE PROVIDED "AS IS" WITHOUT WARRANTY OF ANY KIND, EITHER EXPRESS OR IMPLIED, RELATING TO SALE AND/OR USE OF MACOM PRODUCTS INCLUDING LIABILITY OR WARRANTIES RELATING TO FITNESS FOR A PARTICULAR PURPOSE, CONSEQUENTIAL OR INCIDENTAL DAMAGES, MERCHANTABILITY, OR INFRINGEMENT OF ANY PATENT, COPYRIGHT OR OTHER INTELLECTUAL PROPERTY RIGHT. MACOM FURTHER DOES NOT WARRANT THE ACCURACY OR COMPLETENESS OF THE INFORMATION, TEXT, GRAPHICS OR OTHER ITEMS CONTAINED WITHIN THESE MATERIALS. MACOM SHALL NOT BE LIABLE FOR ANY SPECIAL, INDIRECT, INCIDENTAL, OR CONSEQUENTIAL DAMAGES, INCLUDING WITHOUT LIMITATION, LOST REVENUES OR LOST PROFITS, WHICH MAY RESULT FROM THE USE OF THESE MATERIALS.

MACOM products are not intended for use in medical, lifesaving or life sustaining applications. MACOM customers using or selling MACOM products for use in such applications do so at their own risk and agree to fully indemnify MACOM for any damages resulting from such improper use or sale.