

## Multilayer Ceramic Chip Capacitors

## CGA3E2C0G1H121J080AA



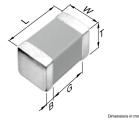






#### **TDK item description** CGA3E2C0G1H121JT\*\*\*\*

Applications	Automotive Grade	
Feature	General General (Up to 50V)  AEC-Q200 AEC-Q200	
Series	CGA3(1608) [EIA 0603]	
Status	Production	



	Size
Length(L)	1.60mm ±0.10mm
Width(W)	0.80mm ±0.10mm
Thickness(T)	0.80mm ±0.10mm
Terminal Width(B)	0.20mm Min.
Terminal Spacing(G)	0.30mm Min.
Recommended Land Pattern (PA)	0.70mm to 1.00mm(Flow Soldering)
Recommended Land Fattern (FA)	0.60mm to 0.80mm(Reflow Soldering)
Recommended Land Pattern (PB)	0.80mm to 1.00mm(Flow Soldering)
Necommended Land Fattern (FB)	0.60mm to 0.80mm(Reflow Soldering)
Recommended Land Pattern (PC)	0.60mm to 0.80mm(Flow Soldering)
neconfinenced Land Fattern (PC)	0.60mm to 0.80mm(Reflow Soldering)

Electrical Characteristics		
Capacitance	120pF ±5%	
Rated Voltage	50VDC	
Temperature Characteristic	C0G(0±30ppm/°C)	
Q (Min.)	1000	
Insulation Resistance (Min.)	10000ΜΩ	

Other	
Soldering Method	Wave (Flow)
	Reflow
AEC-Q200	Yes
Packing	Punched (Paper)Taping [180mm Reel]
Package Quantity	4000pcs

<sup>!</sup> Images are for reference only and show exemplary products.

<sup>!</sup> This PDF document was created based on the data listed on the TDK Corporation website.

<sup>!</sup> All specifications are subject to change without notice.

#### CGA3E2C0G1H121J080AA

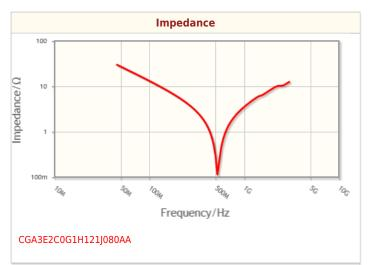


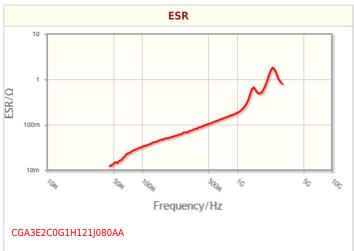


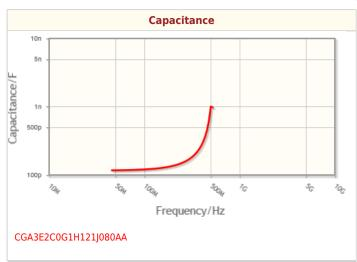


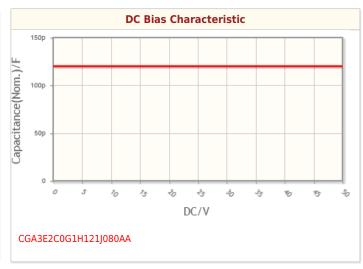


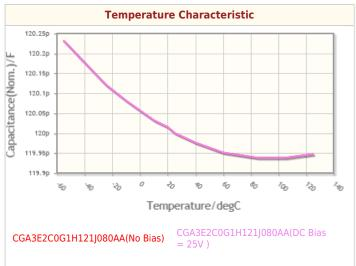
# Characteristic Graphs(This is reference data, and does not guarantee the products characteristics.)











<sup>!</sup> Images are for reference only and show exemplary products.

<sup>!</sup> This PDF document was created based on the data listed on the TDK Corporation website.

<sup>!</sup> All specifications are subject to change without notice.

# Multilayer Ceramic Chip Capacitors

## CGA3E2C0G1H121J080AA

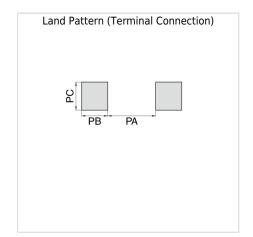








# **Associated Images**



<sup>!</sup> This PDF document was created based on the data listed on the TDK Corporation website.

<sup>!</sup> All specifications are subject to change without notice.