

R2A30445BX

R19DS0065EJ0070 Rev.0.70 May 10, 2012

2-Channel Motor Driver IC for DSC, DVC and Surveillance Cameras

Overview

The R2A30445BX is a semiconductor integrated circuit that incorporates driver circuits suitable for motor of digital cameras.

Features

- An ultra-fine CMOS process has been adopted for low power consumption in a design.
- A small 32-pin WLBGA package (ball pitch of 0.4mm/t=0.64mm)
- Built-in of 2CH H-bridge (with a FS/BTL selectable function).
- BTL has a selectable built-in DAC control capable of 10bit accuracy.
- Hall device drive, built-in Hall output computation circuit.
- 8bitDAC built-in for various offset adjustments.
- Selection of 2 line serial communication (I2C) and 3 line serial communication (SPI) is possible.
- For I2C, the input interface control voltage is compatible with 1.8V system.
- For SPI, the input interface control voltage is dependent on DVDD.
- Built-in power-on reset circuit, reference voltage, prevention from low-voltage malfunction and thermal shutdown circuit.

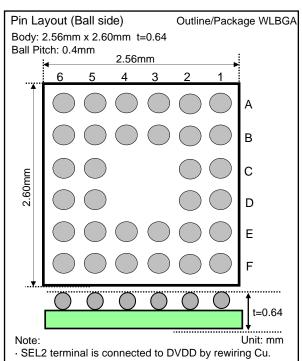
Application

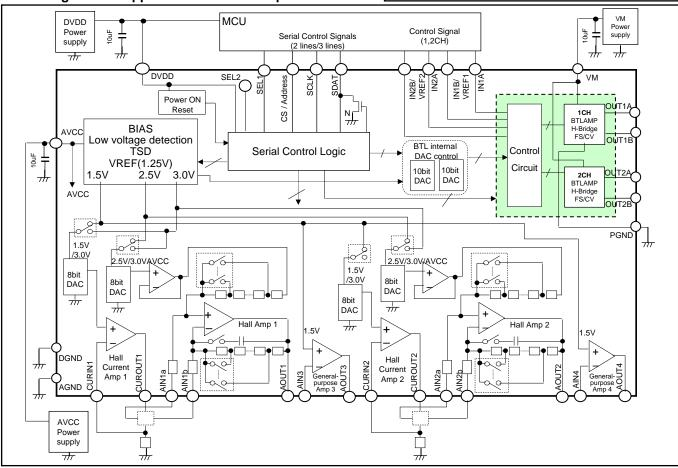
Motor driver for digital still cameras

Recommended operating conditions

AVCC/DVDD: 3.25V

Block diagram and application circuit example





The specifications are subject to change without notice.

When it is examined for use, please confirm that this is the latest version.

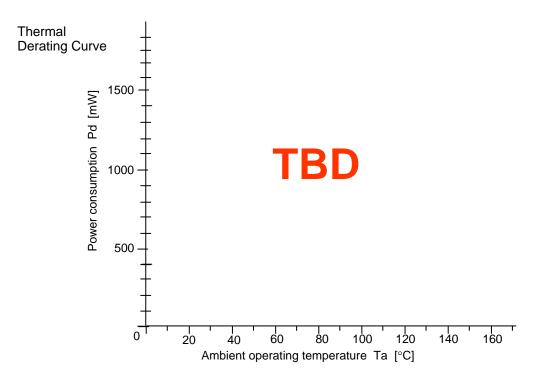


Absolute Maximum Ratings (Unless specified, the ambient temperature is 25°C)

Item	Symbol	Rated Value	Unit	Remarks
Power-supply voltage 1	VM	6.5	V	Note1
Power-supply voltage 2	AVCC	6.5	V	Note1
Power-supply voltage 3	DVDD	6.5	V	Note1
Direct current (1ch~2ch)	lod	±400	mA/ch	Note4 Note5 DC
Instant output current (1ch~2ch)	lop	±1000	mA/ch	Note4 PW < 10ms, Duty ≤ 20%
Allowable power consumption	Pd	TBD	mW	Note2 (Ta = 25°C)
Thermal derating ratio	Kθ	TBD	mW/°C	Note2 (Ta ≥ 25°C)
Max. junction temperature	Tj	150	°C	
Applied input voltages	Vin	-0.3~DVDD+0.3 -0.3~VM+0.3	V	Note3 /DVDD.VM system input
Ambient operating temperature	Topr	-30~85	°C	
Storage temperature	Tstg	-40~125	°C	

Notes: 1. As a rule, do not apply reverse power-supply voltages.

- Glass epoxy board: 76.2mm x 114.5mm x 1.6mm, copper-occupancy ratio in a 4-layer board: 20% in layers 1 and 4, 100% in layers 2 and 3.
 Note that the allowable power consumption changes according to the conditions imposed on the board.
- 3. As a rule, do not apply voltages above the power-supply voltage or below the GND voltage.
- 4. The total output current does not exceed the rated value in usage with multiple channels simultaneously turned on.



[Remarks]

The electric power which the power consumption of this IC with the output transistor of 1ch - 2ch becomes dominant.

Output transistor power consumption formula

<Full Swing>: (output current)² x ON resistance E.g. (500mA)² x 2.0ohm=500mW

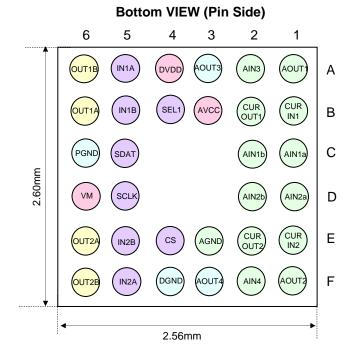
<Constant Voltage>: (VM-Voltage between terminals) x Voltage between terminals /RL
Note: In constant voltage control, the on resistance is not included in the calculation

When the ambient temperature is 25°C or more, refer to the above figure in selecting the required heat sink.



Terminal Function Explanation

Top VIEW (Marking Side) 2 3 5 1 4 6 Α (AOUT1 AIN3 AOUT3 (DVDD (IN1A (OUT1B CUR OUT1 CUR IN1 (AVCC SEL1 OUT1A В IN1B С (AIN1b) (PGND AIN1a SDAT D (AIN2b SCLK VM AIN2a CUR OUT2 Е (AGND) cs OUT2A IN2B AIN4 (AOUT4) F AOUT2 (DGND) (IN2A ОИТ2В



Pin No	Pin Name	1/0	Pin Function
A1	AOUT1	0	Hall amplifier 1 output
A2	AIN3	1	General-purpose Amplifier 3 input
А3	AOUT3	0	General-purpose Amplifier 3 output
A4	DVDD	Supply	Digital circuit power supply
A5	IN1A	1	1CH control signal
A6	OUT1B	0	1CH B output
B1	CURIN1	I	Hall current amplifier 1 input
B2	CUROUT1	0	Hall current amplifier 1 output
В3	AVCC	Supply	Analog circuitry power supply
B4	SEL1	_	Communication mode selection
B5	IN1B /VREF1	I	1CH control signal
В6	OUT1A	0	1CH A output
C1	AIN1a	- 1	Hall amplifier 1 input
C2	AIN1b	-	Hall amplifier 1 input
C3	_	_	_
C4	_		_
C5	SDAT	I/O	Serial control signal
C6	PGND	GND	12CH power GND

Pin No	Pin Name	1/0	Pin Function	
D1	AIN2a	I	Hall amplifier 2 input	
D2	AIN2b	- 1	Hall amplifier 2 input	
D3	_	_	_	
D4	_	_	_	
D5	SCLK	I	Serial control signal	
D6	VM	Supply	1 / 2CH motor power supply	
E1	CURIN2	I	Hall current amplifier 2 input	
E2	CUROUT2	0	Hall current amplifier 2 output	
E3	AGND	GND	Analog GND	
E4	Address /CS	I	I2C address setup /serial control signal	
E5	IN2B /VREF2	ı	2CH control signal	
E6	OUT2A	0	2CH A output	
F1	AOUT2	0	Hall amplifier 2 output	
F2	AIN4	I	General-purpose Amplifier 4 input	
F3	AOUT4	0	General-purpose Amplifier 4 output	
F4	DGND	GND	Digital GND	
F5	IN2A	I	2CH control signal	
F6	OUT2B	0	2CH B output	

Ordering Information

Orderable Part No.	Package Code	Quantity
R2A30445BX#W0	SWBG0032LA-A	3000 pcs



Notice

- 1. Descriptions of circuits, software and other related information in this document are provided only to illustrate the operation of semiconductor products and application examples. You are fully responsible for the incorporation of these circuits, software, and information in the design of your equipment. Renesas Electronics assumes no responsibility for any losses incurred by you or third parties arising from the use of these circuits, software, or information,
- 2. Renesas Electronics has used reasonable care in preparing the information included in this document, but Renesas Electronics does not warrant that such information is error free. Renesas Electronics assumes no liability whatsoever for any damages incurred by you resulting from errors in or omissions from the information included herein.
- 3. Renesas Electronics does not assume any liability for infringement of patents, copyrights, or other intellectual property rights of third parties by or arising from the use of Renesas Electronics products or technical information described in this document. No license, express, implied or otherwise, is granted hereby under any patents, copyrights or other intellectual property rights of Renesas Electronics or
- 4. You should not alter, modify, copy, or otherwise misappropriate any Renesas Electronics product, whether in whole or in part. Renesas Electronics assumes no responsibility for any losses incurred by you or third parties arising from such alteration, modification, copy or otherwise misappropriation of Renesas Electronics product.
- 5. Renesas Electronics products are classified according to the following two quality grades: "Standard" and "High Quality". The recommended applications for each Renesas Electronics product depends on the product's quality grade, as indicated below.

"Standard": Computers; office equipment; communications equipment; test and measurement equipment; audio and visual equipment; home electronic appliances; machine tools; personal electronic equipment; and industrial robots etc.

"High Quality": Transportation equipment (automobiles, trains, ships, etc.); traffic control systems; anti-disaster systems; anti-crime systems; and safety equipment etc.

Renesas Electronics products are neither intended nor authorized for use in products or systems that may pose a direct threat to human life or bodily injury (artificial life support devices or systems, surgical implantations etc.), or may cause serious property damages (nuclear reactor control systems, military equipment etc.). You must check the quality grade of each Renesas Electronics product before using it in a particular application. You may not use any Renesas Electronics product for any application for which it is not intended. Renesas Electronics shall not be in any way liable for any damages or losses incurred by you or third parties arising from the use of any Renesas Electronics product for which the product is not intended by Renesas Electronics.

- 6. You should use the Renesas Electronics products described in this document within the range specified by Renesas Electronics, especially with respect to the maximum rating, operating supply voltage range, movement power voltage range, heat radiation characteristics, installation and other product characteristics. Renesas Electronics shall have no liability for malfunctions or damages arising out of the use of Renesas Electronics products beyond such specified ranges.
- 7. Although Renesas Electronics endeavors to improve the quality and reliability of its products, semiconductor products have specific characteristics such as the occurrence of failure at a certain rate and malfunctions under certain use conditions. Further, Renesas Electronics products are not subject to radiation resistance design. Please be sure to implement safety measures to guard them against the possibility of physical injury, and injury or damage caused by fire in the event of the failure of a Renesas Electronics product, such as safety design for hardware and software including but not limited to redundancy, fire control and malfunction prevention, appropriate treatment for aging degradation or any other appropriate measures. Because the evaluation of microcomputer software alone is very difficult, please evaluate the safety of the final products or systems manufactured by you.
- 8. Please contact a Renesas Electronics sales office for details as to environmental matters such as the environmental compatibility of each Renesas Electronics product. Please use Renesas Electronics products in compliance with all applicable laws and regulations that regulate the inclusion or use of controlled substances, including without limitation, the EU RoHS Directive. Renesas Electronics assumes no liability for damages or losses occurring as a result of your noncompliance with applicable laws and regulations.
- 9. Renesas Electronics products and technology may not be used for or incorporated into any products or systems whose manufacture, use, or sale is prohibited under any applicable domestic or foreign laws or regulations. You should not use Renesas Electronics products or technology described in this document for any purpose relating to military applications or use by the military, including but not limited to the development of weapons of mass destruction. When exporting the Renesas Electronics products or technology described in this document, you should comply with the applicable export control laws and regulations and follow the procedures required by such laws and regulations.
- 10. It is the responsibility of the buyer or distributor of Renesas Electronics products, who distributes, disposes of, or otherwise places the product with a third party, to notify such third party in advance of the contents and conditions set forth in this document. Renesas Electronics assumes no responsibility for any losses incurred by you or third parties as a result of unauthorized use of Renesas Electronics products.
- 11. This document may not be reproduced or duplicated in any form, in whole or in part, without prior written consent of Renesas Electronics
- 12. Please contact a Renesas Electronics sales office if you have any questions regarding the information contained in this document or Renesas Electronics products, or if you have any other inquiries.
- (Note 1) "Renesas Electronics" as used in this document means Renesas Electronics Corporation and also includes its majority-owned subsidiaries
- (Note 2) "Renesas Electronics product(s)" means any product developed or manufactured by or for Renesas Electronics



SALES OFFICES

Renesas Electronics Corporation

http://www.renesas.com

Refer to "http://www.renesas.com/" for the latest and detailed information

Renesas Electronics America Inc. 2880 Scott Boulevard Santa Clara, CA 95050-2554, U.S.A. Tel: +1-408-588-6000, Fax: +1-408-588-6130

Renesas Electronics Canada Limited 1101 Nicholson Road, Newmarket, Ontario L3Y 9C3, Canada Tel: +1-905-898-5441, Fax: +1-905-898-3220

Renesas Electronics Europe Limited
Dukes Meadow, Millboard Road, Bourne End, Buckinghamshire, SL8 5FH, U.K
Tel: +44-1628-651-700, Fax: +44-1628-651-804

Renesas Electronics Europe GmbH

Arcadiastrasse 10, 40472 Düsseldorf, Germany Tel: +49-211-65030, Fax: +49-211-6503-1327

Renesas Electronics (China) Co., Ltd. 7th Floor, Quantum Plaza, No.27 ZhiChunLu Ha Tel: +86-10-8235-1155, Fax: +86-10-8235-7679 nunLu Haidian District, Beijing 100083, P.R.China

Renesas Electronics (Shanghai) Co., Ltd.
Unit 204, 205, AZIA Center, No.1233 Lujiazui Ring Rd., Pudong District, Shanghai 200120, China Tel: +86-21-5877-1818, Fax: +86-21-6887-7858 / -7898

Renesas Electronics Hong Kong Limited
Unit 1601-1613, 16/F., Tower 2, Grand Century Place, 193 Prince Edward Road West, Mongkok, Kowloon, Hong Kong
Tel: +852-2868-9318, Fax: +852 2869-9022/9044

Renesas Electronics Taiwan Co., Ltd. 13F, No. 363, Fu Shing North Road, Taipei, Taiwan Tel: +886-2-8175-9600, Fax: +886 2-8175-9670

Renesas Electronics Singapore Pte. Ltd.
80 Bendemeer Road, Unit #06-02 Hyflux Innovation Centre Singapore 339949
Tel: +65-6213-0200, Fax: +65-6213-0300

Renesas Electronics Malaysia Sdn.Bhd.

เกลาเออออ Erectionius เพลงพระส่ 3011.bnu. Unit 906, Block B, Menara Amcorp, Amcorp Trade Centre, No. 18, Jln Persiaran Barat, 46050 Petaling Jaya, Selangor Darul Ehsan, Malaysia Tel: +60-3-7955-9390, Fax: +60-3-7955-9510

Renesas Electronics Korea Co., Ltd. 11F., Samik Lavied' or Bldg., 720-2 Yeoksam-Dong, Kangnam-Ku, Seoul 135-080, Korea Tel: 482-2-588-3737, Fax: 482-2-588-5141