

Multilayer Ceramic Chip Capacitors

C4532X7R1E106K250KA

Recommended Land Pattern (PB)

Recommended Land Pattern (PC)










TDK item description C4532X7R1E106KT****

Applications	Commercial Grade Please refer to Part No. CGA8P2X7R1E106K250KA for Automotive use.
Feature	General (Up to 50V)
Series	C4532 [EIA 1812]
Status	Production



 Size

 Length(L)
 4.50mm ±0.40mm

 Width(W)
 3.20mm ±0.40mm

 Thickness(T)
 2.50mm ±0.30mm

 Terminal Width(B)
 0.20mm Min.

 Terminal Spacing(G)
 3.10mm to 3.70mm

1.20mm to 1.40mm

2.40mm to 3.20mm

	Electrical Characteristics	
Capacitance	10μF ±10%	
Rated Voltage	25VDC	
Temperature Characteristic	X7R(±15%)	
Dissipation Factor (Max.)	3%	
Insulation Resistance (Min.)	50ΜΩ	

	Other
Soldering Method	Reflow
AEC-Q200	No
Packing	Blister (Plastic)Taping [180mm Reel]
Package Quantity	500pcs

[!] Images are for reference only and show exemplary products.

[!] This PDF document was created based on the data listed on the TDK Corporation website.

[!] All specifications are subject to change without notice.

C4532X7R1E106K250KA

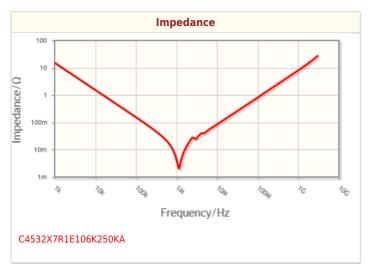


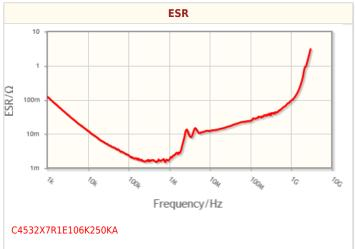


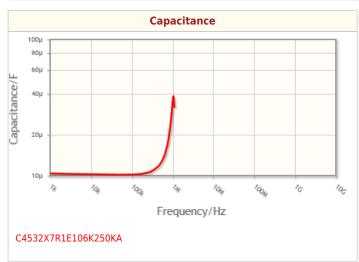


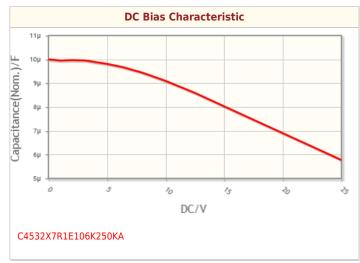


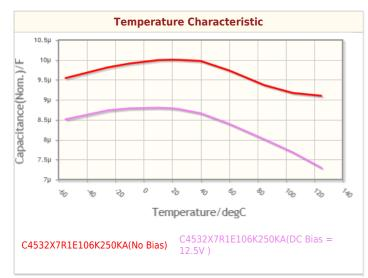
Characteristic Graphs(This is reference data, and does not guarantee the products characteristics.)

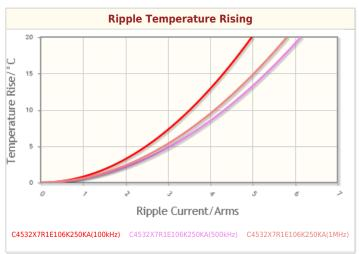












[!] Images are for reference only and show exemplary products.

[!] This PDF document was created based on the data listed on the TDK Corporation website.

[!] All specifications are subject to change without notice.

C4532X7R1E106K250KA

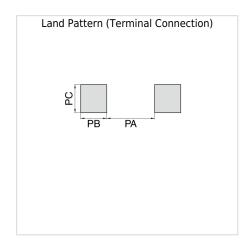








Associated Images



[!] Images are for reference only and show exemplary products. ! This PDF document was created based on the data listed on the TDK Corporation website.

[!] All specifications are subject to change without notice.