Exceptionally Low Leakage Trench-based Schottky Rectifier

Features

- Fine Lithography Trench–based Schottky Technology for Very Low Leakage
- Fast Switching with Exceptional Temperature Stability
- Low Power Loss and Lower Operating Temperature
- Higher Efficiency for Achieving Regulatory Compliance
- Low Thermal Resistance
- High Surge Capability
- NRV Prefix for Automotive and Other Applications Requiring Unique Site and Control Change Requirements; AEC–Q101 Qualified and PPAP Capable
- These are Pb–Free and Halide–Free Devices

Typical Applications

- Switching Power Supplies including Wireless, Smartphone and Notebook Adapters
- High Frequency and DC–DC Converters
- Freewheeling and OR-ing diodes
- Reverse Battery Protection
- Instrumentation

Mechanical Characteristics:

- Case: Epoxy, Molded
- Epoxy Meets Flammability Rating UL 94–0 @ 0.125 in.
- Lead Finish: 100% Matte Sn (Tin)
- Lead and Mounting SurfaceTemperature for Soldering Purposes: 260°C Max. for 10 Seconds
- Device Meets MSL 1 Requirements



ON Semiconductor®

www.onsemi.com







ORDERING INFORMATION

Device	Package	Shipping [†]
NRVTS1260EMFST1G	SO–8 FL (Pb–Free)	1500 / Tape & Reel
NRVTS1260EMFST3G	SO–8 FL (Pb–Free)	5000 / Tape & Reel

+For information on tape and reel specifications, including part orientation and tape sizes, please refer to our Tape and Reel Packaging Specification Brochure, BRD8011/D.

MAXIMUM RATINGS

Rating	Symbol	Value	Unit
Peak Repetitive Reverse Voltage Working Peak Reverse Voltage	V _{RRM} V _{RWM}	22	V
DC Blocking Voltage	V _R	60	
Average Rectified Forward Current (Rated V _R , T _C = 162°C)	I _{F(AV)}	12	A
Peak Repetitive Forward Current, (Rated V_R , Square Wave, 20 kHz, T_C = 161°C)	I _{FRM}	24	A
Non–Repetitive Peak Surge Current (Surge Applied at Rated Load Conditions Halfwave, Single Phase, 60 Hz)	I _{FSM}	210	A
Storage Temperature Range	T _{stg}	-65 to +175	°C
Operating Junction Temperature	TJ	-55 to +175	°C
Unclamped Inductive Switching Energy (10 mH Inductor, Non-repetitive)	E _{AS}	200	mJ
ESD Rating (Human Body Model)		3B	
ESD Rating (Machine Model)		M4	

Stresses exceeding those listed in the Maximum Ratings table may damage the device. If any of these limits are exceeded, device functionality should not be assumed, damage may occur and reliability may be affected.

THERMAL CHARACTERISTICS

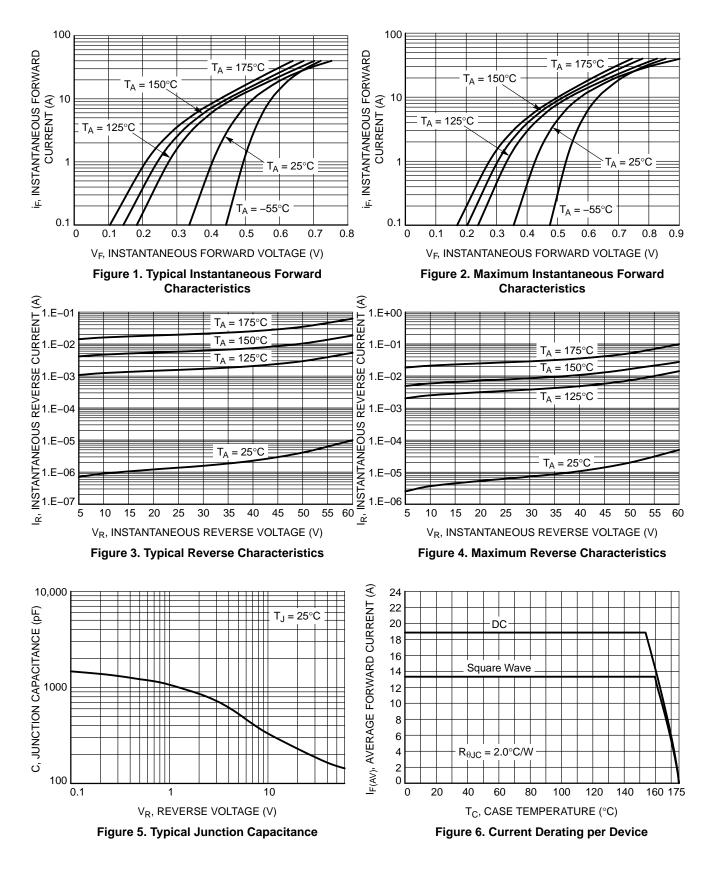
Characteristic	Symbol	Мах	Unit
Thermal Resistance, Junction-to-Case, Steady State (Assumes 600 mm ² 1 oz. copper bond pad, on a FR4 board)	$R_{ extsf{ heta}JC}$	2.0	°C/W

ELECTRICAL CHARACTERISTICS

Characteristic	Symbol	Тур	Мах	Unit
Instantaneous Forward Voltage (Note 1)	٧ _F			V
$(i_F = 6.0 \text{ Amps}, T_J = 25^{\circ}C)$		0.44	-	
$(i_F = 12 \text{ Amps}, T_J = 25^{\circ}\text{C})$		0.54	0.60	
(i _F = 6.0 Amps, T _J = 125°C)		0.35	-	
(i _F = 12 Amps, T _J = 125°C)		0.49	0.57	
Instantaneous Reverse Current (Note 1)	i _R			
(Rated dc Voltage, $T_J = 25^{\circ}C$)		-	50	μΑ
(Rated dc Voltage, $T_J = 125^{\circ}C$)		5.4	15	mA

Product parametric performance is indicated in the Electrical Characteristics for the listed test conditions, unless otherwise noted. Product performance may not be indicated by the Electrical Characteristics if operated under different conditions. 1. Pulse Test: Pulse Width = $300 \ \mu$ s, Duty Cycle $\leq 2.0\%$.

TYPICAL CHARACTERISTICS



TYPICAL CHARACTERISTICS

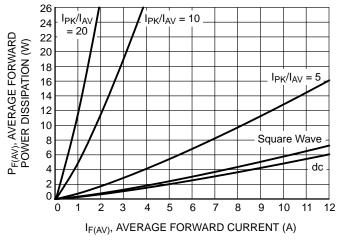
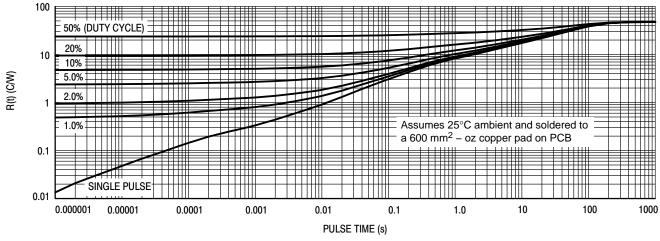
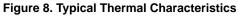
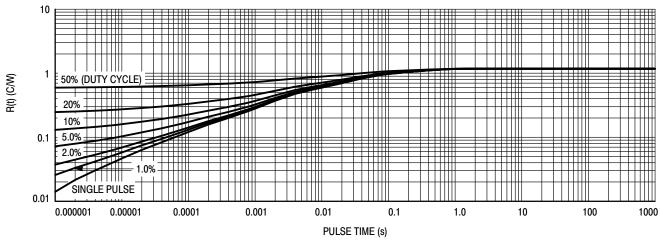


Figure 7. Forward Power Dissipation

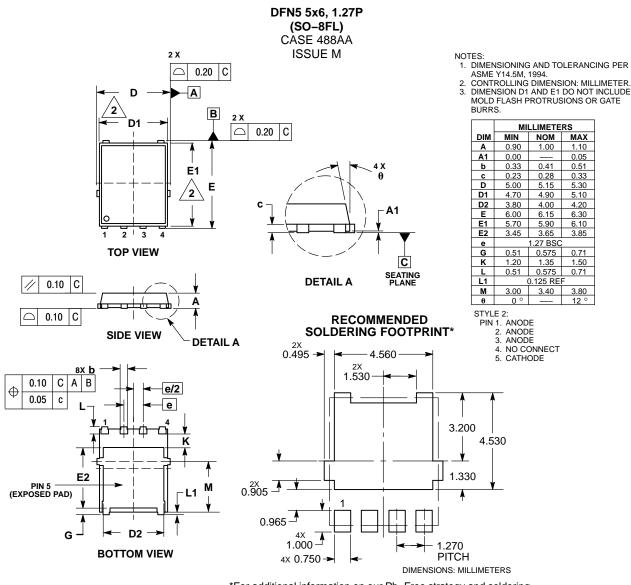








PACKAGE DIMENSIONS



*For additional information on our Pb–Free strategy and soldering details, please download the ON Semiconductor Soldering and Mounting Techniques Reference Manual, SOLDERRM/D.

ON Semiconductor and the intervent and the intervent of the patient to the patient patient to the patient patient to the patient of the patie

PUBLICATION ORDERING INFORMATION

LITERATURE FULFILLMENT

Literature Distribution Center for ON Semiconductor P.O. Box 5163, Denver, Colorado 80217 USA Phone: 303–675–2175 or 800–344–3860 Toll Free USA/Canada Fax: 303–675–2176 or 800–344–3867 Toll Free USA/Canada Email: orderlit@onsemi.com N. American Technical Support: 800–282–9855 Toll Free USA/Canada Europe, Middle East and Africa Technical Support:

Phone: 421 33 790 2910 Japan Customer Focus Center Phone: 81–3–5817–1050 ON Semiconductor Website: www.onsemi.com

Order Literature: http://www.onsemi.com/orderlit

For additional information, please contact your local Sales Representative