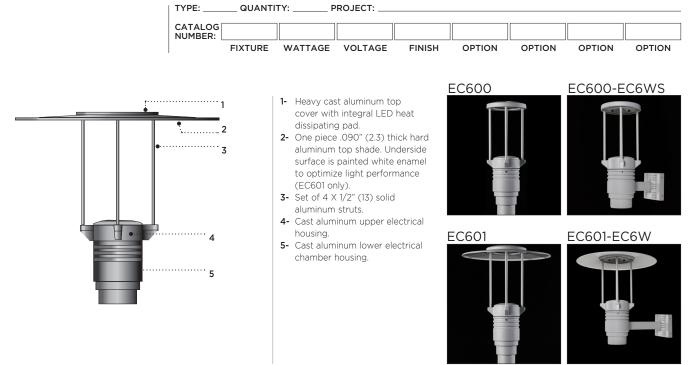


EC600/EC601 SERIES ECLIPSE MINI - LED

6" POST-TOP/WALL



MATERIALS

Eclipse Mini is made of corrosion resistant 356 aluminum alloy with a copper (CU) content of less than 0.1%.

The lower cast aluminum housing fits with a 4" or 5" (102 or 127) pole and contains all electrical controls on a removable tray.

ELECTRICAL

LED

- DRIVER Standard driver is 0-10V dimming-ready (dims to 10%) with: 120-277 multi-volt compatibility (50-60Hz), optional 347V on request, minimum operating temperature of -30°C/-22°F, output over voltage protection, output over current protection, output short circuit protection with auto-recovery, and over temperature protection (110°C).
- LED Type III & V light distribution via high performance optical lenses. Standard 4000K /80CRI. Optional 2700K, 3000K and 3500K. Removable modular LED platform.

Optional Amber LED for turtle sensitive areas. Wavelengths: 584.5nm to 597nm.

LIFE

60,000hrs $\rm L_{86}B_{50}$ (based on IESNA TM-21 Test Method and LM-80 data). 139,000hrs $\rm L_{70}B_{50}$ (calculated projection from LM-80 data).

FINISH

Five-stage preparation process includes preheating of cast aluminum parts for air extraction. Polyester powder coating is applied through an electrostatic process, and oven cured for long term finish.

MOUNTING

Maximum weight: 9.11lbs (4.1kg)

Standard luminaire mounts on a 4" or 5" (102 or 127) pole. Alternate wall and pole attachments are proposed with high quality components to meet multiple installation conditions.

LUMINIS | Toll free: 866.586.4647 Fax: 514.683.8872 260 Labrosse, Pointe-Claire (QC) Canada H9R 5L5

CERTIFICATION

Tested to UL1598 and CSA 22.2 #250. ETL listed wet location. Photometric testing performed by an independent laboratory in accordance with IES LM-79-08 standards at 25°C. Lumen depreciation in accordance with IESNA LM80 standards. CE certification on request. Rated IP65.



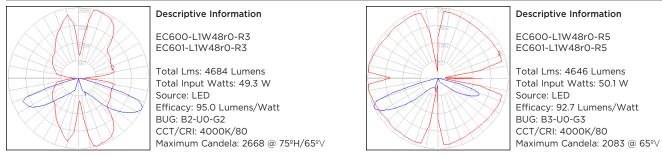


LUMINIS.COM

Luminaires may be altered for design improvement or discontinued without prior notice.

EC600/EC601 SERIES **ECLIPSE MINI - LED**

TYPICAL PHOTOMETRY SUMMARY



Please visit our web site www.luminis.com for complete I.E.S. formatted download data.

LUMINAIRE SELECTION

MODEL#	LED LIGHT SELECTION (4000K/80CRI)						VOLTAGE 1	FINISH	
		PUT DELIVERED ATTS LUMENS	MODEL					STANDARD COLORS	
□ EC600	Type III 34 49 49 Type V 34	W 1869 IW 3294 IW 4684 W 1830 IW 3221 IW 4646		00-L1W18r1-R3 00-L1W30r1-R3 00-L1W48r0-R3 00-L1W18r1-R5 00-L1W30r1-R5 00-L1W48r0-R5	 □ EC601-L1W18r1-R3 □ EC601-L1W30r1-R3 □ EC601-L1W48r0-R3 □ EC601-L1W18r1-R5 □ EC601-L1W30r1-R5 □ EC601-L1W48r0-R5 		□ 120V □ 277V Optional □ 347V	 WHT Snow white BKT Jet black BZT Bronze MST Matte silver GRT Titanium gray DGT Gun metal CHT Champagne 	
	IN	IGHT SELECTION PUT DELIVERED ATTS LUMENS W 388		00-L1W18K2A	C601-L1W18K2A			OPTIONAL COLORS	
		MOUNTING			ACO	ACCESSORIES			
□ FS Fuse ² □ PH Photocell ² □ 347L 347V input power driver			 AC6 Pole mount attachment with 45° support 2AC6 Double pole mount attachments with 45° support at 180° AW6 Wall mount attachment with 45° support 				□ BLC Back light control ⁴		
LIGHT			□ EC6P	EC6P Pole mount attachment with arm 2EC6P Double pole mount attachment with arms at					
Alternate CCT [°] K LED (LCF: Lumen conversion factor) K27 2700K CCT 80 CRI (LCF: 0.91) K3 3000K CCT 80 CRI (LCF: 0.94) K35 3500K CCT 80 CRI (LCF: 0.98) NOTE: Other CCT & higher CRI available, please consult factory.			□ EC6W□ EC6PS□ 2EC6PS						

NOTES

1- If no voltage is specified, luminaires are factory prewired by default for 120V. For other voltages, please specify with catalog number, or consult factory.

2- Fuse and photocell options are normally installed with poles when specified with Luminis luminaires. (Except for other types of mounting.)

- 3- 3" tenon pole adaptor only required for 3" O.D. poles by others.
- 4- BLC: Back Light Control Type II Distribution.

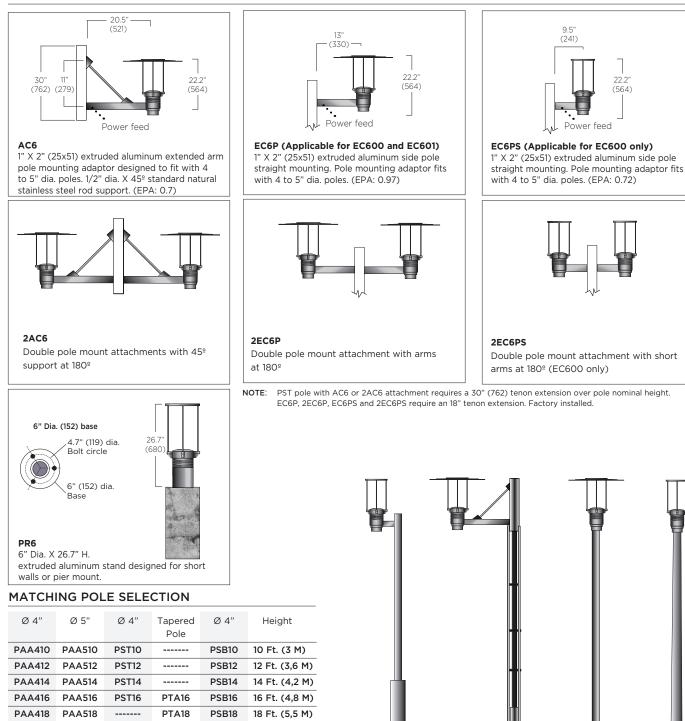
JMINIS **)** ®

LUMINIS | Toll free: 866.586.4647 Fax: 514.683.8872 260 Labrosse, Pointe-Claire (QC) Canada H9R 5L5

LUMINIS.COM

June 2

POLE MOUNT



For additional pole details, please refer to separate pole specification sheet. Ø 4"= 102mm Ø5"= 127mm

PTA20

PTA25

PSB20

20 Ft. (6,0 M)

25 Ft. (7,6 M)

PSB

Pole series

PST

Pole series

PAA

Pole series



PAA520

PAA420

LUMINIS | Toll free: 866.586.4647 Fax: 514.683.8872 260 Labrosse, Pointe-Claire (QC) Canada H9R 5L5

Luminaires may be altered for design improvement or discontinued without prior notice.

EC600/EC601 SERIES ECLIPSE MINI - LED

PTA

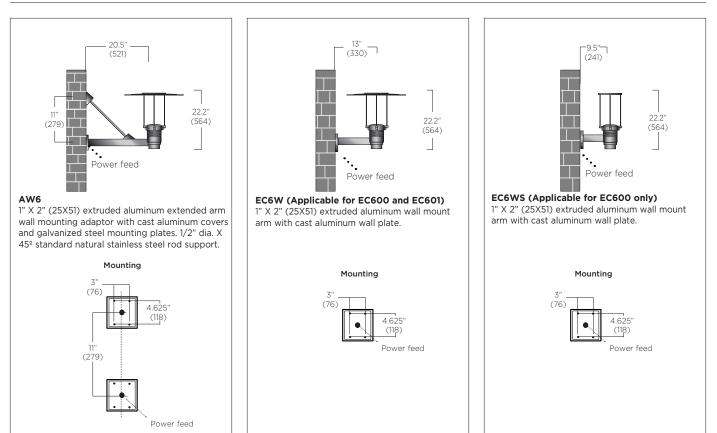
Pole series

LUMINIS.COM

aune

WALL MOUNT

EC600/EC601 SERIES ECLIPSE MINI - LED





LUMINIS | Toll free: 866.586.4647 Fax: 514.683.8872 260 Labrosse, Pointe-Claire (QC) Canada H9R 5L5 LUMINIS.COM

Luminaires may be altered for design improvement or discontinued without prior notice.

4