

Multilayer Ceramic Chip Capacitors

C4532X7R2A225M230KA










TDK item description C4532X7R2A225MT****

Applications	Commercial Grade	
	Please refer to Part No. <u>CGA8N2X7R2A225M230KA</u> for Automotive use.	
Feature	Mid Voltage (100 to 630V)	
Series	C4532 [EIA 1812]	
Status	Production	



	Size	
Length(L)	4.50mm ±0.40mm	
Width(W)	3.20mm ±0.40mm	
Thickness(T)	2.30mm ±0.20mm	
Terminal Width(B)	0.20mm Min.	
Terminal Spacing(G)		
Recommended Land Pattern (PA)	3.10mm to 3.70mm	
Recommended Land Pattern (PB)	1.20mm to 1.40mm	
Recommended Land Pattern (PC)	2.40mm to 3.20mm	

Electrical Characteristics		
Capacitance	2.2μF ±20%	
Rated Voltage	100VDC	
Temperature Characteristic	X7R(±15%)	
Dissipation Factor (Max.)	3%	
Insulation Resistance (Min.)	227ΜΩ	

Other	
Soldering Method	Reflow
AEC-Q200	No
Packing	Blister (Plastic)Taping [180mm Reel]
Package Quantity	500pcs

[!] Images are for reference only and show exemplary products. ! This PDF document was created based on the data listed on the TDK Corporation website.

[!] All specifications are subject to change without notice.

C4532X7R2A225M230KA

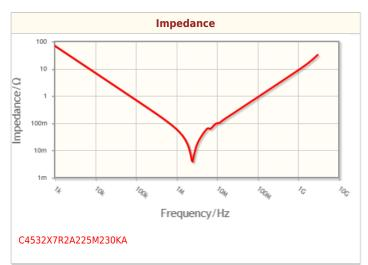


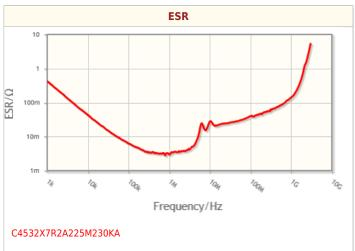


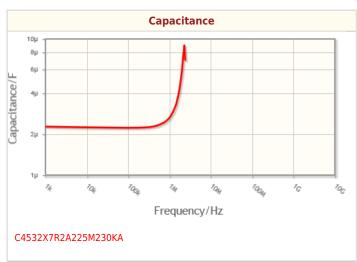


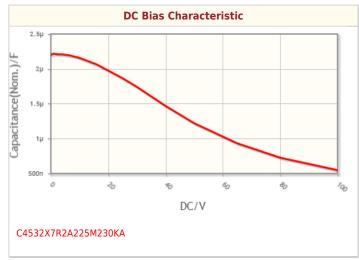


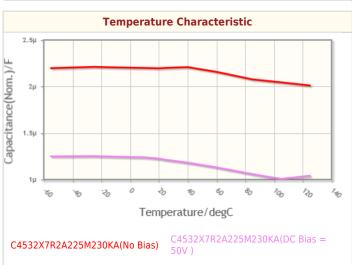
Characteristic Graphs(This is reference data, and does not guarantee the products characteristics.)

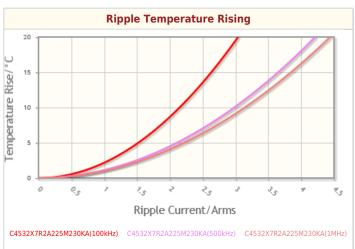












[!] Images are for reference only and show exemplary products.

[!] This PDF document was created based on the data listed on the TDK Corporation website.

[!] All specifications are subject to change without notice.

C4532X7R2A225M230KA

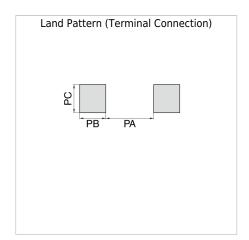








Associated Images



[!] Images are for reference only and show exemplary products. ! This PDF document was created based on the data listed on the TDK Corporation website.

[!] All specifications are subject to change without notice.