Multilayer Ceramic Chip Capacitors

CGA8P2C0G1H154J250KA



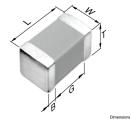






TDK item description CGA8P2C0G1H154JT****

Applications	Automotive Grade	
Feature	General General (Up to 50V) AEC-Q200 AEC-Q200	
Series	CGA8(4532) [EIA 1812]	
Status	Production	



Size		
Length(L)	4.50mm ±0.40mm	
Width(W)	3.20mm ±0.40mm	
Thickness(T)	2.50mm ±0.30mm	
Terminal Width(B)	0.20mm Min.	
Terminal Spacing(G)		
Recommended Land Pattern (PA)	3.10mm to 3.70mm	
Recommended Land Pattern (PB)	1.20mm to 1.40mm	
Recommended Land Pattern (PC)	2.40mm to 3.20mm	

Electrical Characteristics		
Capacitance	150nF ±5%	
Rated Voltage	50VDC	
Temperature Characteristic	C0G(0±30ppm/°C)	
Q (Min.)	1000	
Insulation Resistance (Min.)	3333ΜΩ	

Other		
Soldering Method	Reflow	
AEC-Q200	Yes	
Packing	Blister (Plastic)Taping [180mm Reel]	
Package Quantity	500pcs	

[!] Images are for reference only and show exemplary products.

[!] This PDF document was created based on the data listed on the TDK Corporation website.

[!] All specifications are subject to change without notice.

CGA8P2C0G1H154J250KA

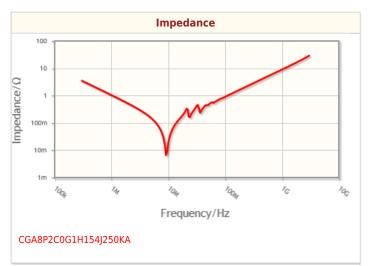


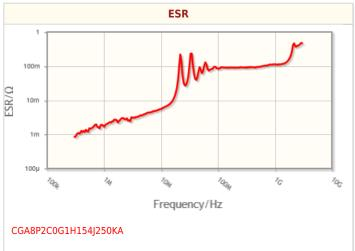


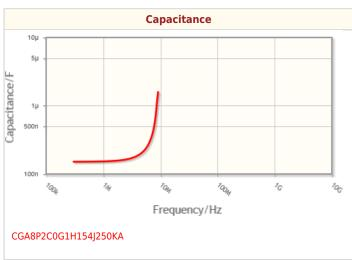


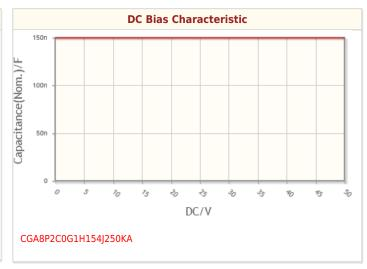


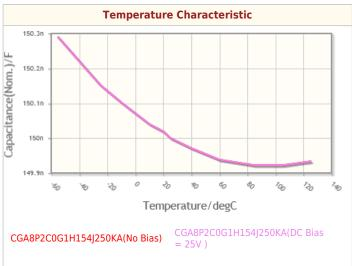
Characteristic Graphs(This is reference data, and does not guarantee the products characteristics.)











[!] Images are for reference only and show exemplary products.

[!] This PDF document was created based on the data listed on the TDK Corporation website.

[!] All specifications are subject to change without notice.

Multilayer Ceramic Chip Capacitors

CGA8P2C0G1H154J250KA

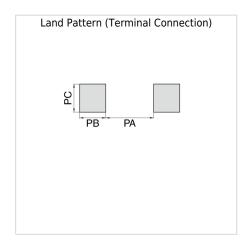








Associated Images



[!] This PDF document was created based on the data listed on the TDK Corporation website.

[!] All specifications are subject to change without notice.