

### **The Big Deal**

- Ultra-wideband, 10MHz to 50 GHz
- Flat response
- Low insertion loss, 0.50 dB typ
- Mates with 1.85 mm and V connectors



CASE STYLE: DJ2264

## **Product Overview**

Mini-Circuits' BLK-V54+ is a coaxial DC Block supporting a wide range of applications from .010 to 50GHz including 5G systems, Ka-Band SatCom, test and measurement and more. This model provides low insertion loss, excellent return loss, RF input handling up to 1 watts and DC voltage handling up to 100V. The unit features 2.4mm-Female connector at one end and 2.4mm-Male connector at the other end and comes housed in a rugged stainless steel body, measuring only 0.36" in diameter and 0.87" in length. Mates with 1.85 mm and V connectors.

## **Key Features**

| Feature                                           | Advantages                                                                                                                                           |
|---------------------------------------------------|------------------------------------------------------------------------------------------------------------------------------------------------------|
| Wideband, 10 MHz to 50 GHz                        | Wide frequency range up to 50 GHz provides application flexibility and makes this model ideal for broad- band and multi-band use.                    |
| Excellent Return Loss, 23dB typ                   | Provides good matching for $50\Omega$ systems and minimizes signal reflections across wide frequency range enabling its use in test and measurement. |
| Low insertion loss, 0.50 dB typ.                  | Provides excellent signal power transmission from input to output.                                                                                   |
| Passivated stainless steel construction.          | Stands up to wear and tear in demanding test environments and provides excellent reliability.                                                        |
| Wide operating temperature range,<br>-35 to +85°C | Withstands wide operating conditions.                                                                                                                |

A Performance and quality attributes and conditions not expressly stated in this specification document are intended to be excluded and do not form a part of this specification document. B. Electrical specifications and performance data contained in this specification document are based on Min-Circuit's applicable established test performance criteria and measurement instructions. C. The parts covered by this specification document are subject to Mini-Circuits standard limited warranty and terms and conditions (collectively, "Standard Terms"); Purchasers of this part are entitled to the rights and benefits contained therein. For a full statement of the Standard Terms and the exclusive rights and remedies thereunder, please visit Mini-Circuit's website at www.minicircuits.com/MCLStore/terms.jsp



# Coaxial DC Block 2.4 mm-F to 2.4mm-M

# **BLK-V54+**

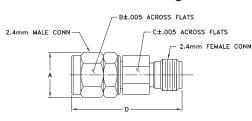
#### 0.01 to 50 GHz **50**Ω

#### **Maximum Ratings**

| Operating Temperature | -35°C to 85°C |
|-----------------------|---------------|
| Storage Temperature   | -35°C to 85°C |
| DC Input Voltage      | 100V Max.     |
| Input Power           | 30 dBm Max.   |
|                       |               |

Permanent damage may occur if any of these limits are exceeded.

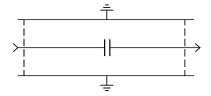
#### **Outline Drawing**



#### Outline Dimensions (inch)

| wt    | Е | D     | С     | В     | А     |
|-------|---|-------|-------|-------|-------|
| grams |   | 0.871 | 0.281 | 0.312 | 0.360 |
| 5.44  |   | 22.12 | 7.14  | 7.93  | 9.14  |

#### **Electrical Schematic**



#### **Features**

- wideband
- low insertion loss, 0.50 dB typ.
- rugged stainless steel body and coupling nut

#### **Applications**

- · test and measurement instrumentation
- communication systems
- · defense systems



| CASE STYLE:        | DJ2264   |
|--------------------|----------|
| Connectors         | Model    |
| 2.4mm-F to 2.4mm-M | BLK-V54+ |

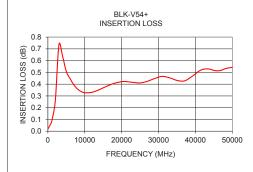
+RoHS Compliant The +Suffix identifies RoHS Compliance. See our web site for RoHS Compliance methodologies and qualifications

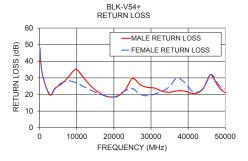
#### Electrical Specifications at 25°C

| Parameter       | Frequency (GHz) | Min. | Тур. | Max. | Unit |
|-----------------|-----------------|------|------|------|------|
| Frequency Range |                 | 0.01 | _    | 50   | GHz  |
| Incention Land  | 0.01 - 40       | _    | 0.41 | 1.0  | dB   |
| Insertion Loss  | 40 - 50         | _    | 0.51 | 1.25 |      |
| Detum Lass      | 0.01 - 40       | 12.2 | 23   | _    | JD   |
| Return Loss     | 40 - 50         | 12.2 | 23   | —    | dB   |

#### **Typical Performance Data**

| Frequency<br>(MHz) | Insertion Loss<br>(dB) | Return Loss<br>(dB) |      |
|--------------------|------------------------|---------------------|------|
|                    |                        | Female              | Male |
| 10                 | 0.02                   | 44.5                | 44.6 |
| 100                | 0.02                   | 48.2                | 47.9 |
| 500                | 0.05                   | 35.3                | 35.3 |
| 1000               | 0.08                   | 29.7                | 29.7 |
| 10000              | 0.33                   | 26.9                | 35.0 |
| 20000              | 0.42                   | 18.6                | 18.5 |
| 31000              | 0.47                   | 20.3                | 23.9 |
| 41000              | 0.51                   | 22.2                | 20.6 |
| 45000              | 0.52                   | 27.3                | 27.8 |
| 50000              | 0.54                   | 23.3                | 21.0 |





A Performance and quality attributes and conditions not expressly stated in this specification document are intended to be excluded and do not form a part of this specification document. B. Electrical specifications and performance data contained in this specification document are based on Min-Circuit's applicable established test performance criteria and measurement instructions. C. The parts covered by this specification document are subject to Mini-Circuits standard limited warranty and terms and conditions (collectively, "Standard Terms"); Purchasers of this part are entitled to the rights and benefits contained therein. For a full statement of the Standard Terms and the exclusive rights and remedies thereunder, please visit Mini-Circuit's website at www.minicircuits.com/MCLStore/terms.jsp

