# CGJ5H4X7R2H332K115AA



### TDK item description CGJ5H4X7R2H332KT\*\*\*\*

Applications	High Reliability Grade
Feature	Mid Mid Voltage (100 to 630V)
Series	CGJ5(3216) [EIA 1206]
Status	Production (Not Recommended for New Design)



	Size
Length(L)	3.20mm ±0.20mm
Width(W)	1.60mm ±0.20mm
Thickness(T)	1.15mm ±0.15mm
Terminal Width(B)	0.20mm Min.
Terminal Spacing(G)	1.00mm Min.
Recommended Land Pattern (PA)	2.10mm to 2.50mm(Flow Soldering)
	2.00mm to 2.40mm(Reflow Soldering)
Recommended Land Pattern (PB)	1.10mm to 1.30mm(Flow Soldering)
	1.00mm to 1.20mm(Reflow Soldering)
Recommended Land Pattern (PC)	1.00mm to 1.30mm(Flow Soldering)
	1.10mm to 1.60mm(Reflow Soldering)

Electrical Characteristics		
Capacitance	3.3nF ±10%	
Rated Voltage	500VDC	
Temperature Characteristic	X7R(±15%)	
Dissipation Factor (Max.)	3%	
Insulation Resistance (Min.)	10000ΜΩ	

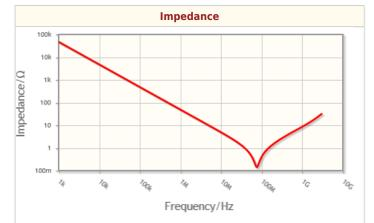
	Other	
Coldering Method	Wave (Flow)	
Soldering Method	Reflow	
AEC-Q200	Yes	
Packing	Blister (Plastic)Taping [180mm Reel]	
Package Quantity	2000pcs	

! Images are for reference only and show exemplary products.
! This PDF document was created based on the data listed on the TDK Corporation website.

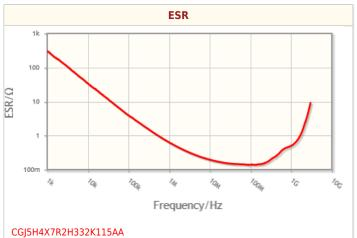
! All specifications are subject to change without notice.

### CGJ5H4X7R2H332K115AA

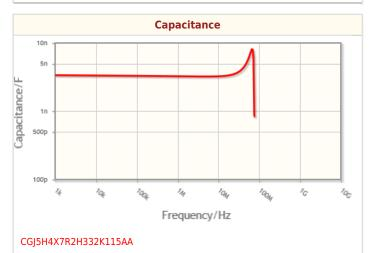


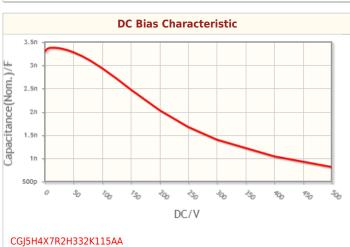


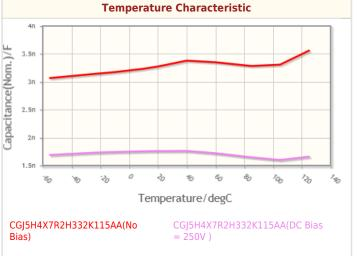
# Characteristic Graphs(This is reference data, and does not guarantee the products characteristics.)

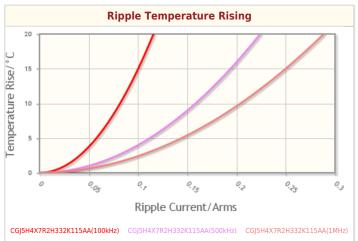


### CGJ5H4X7R2H332K115AA









! Images are for reference only and show exemplary products.

! This PDF document was created based on the data listed on the TDK Corporation website.

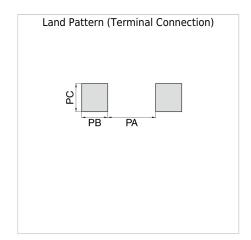
! All specifications are subject to change without notice.

Copyright(c) TDK Corporation. All rights reserved.

# CGJ5H4X7R2H332K115AA



# Associated Images



! Images are for reference only and show exemplary products. ! This PDF document was created based on the data listed on the TDK Corporation website.

! All specifications are subject to change without notice.