

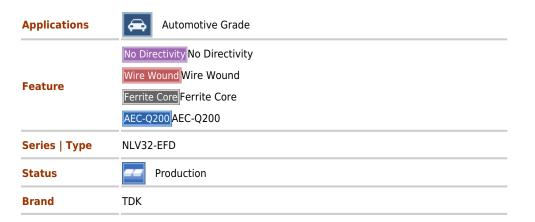
### NLV32T-471J-EFD













Size		
Length(L)	3.20mm ±0.20mm	
Width(W)	2.50mm ±0.20mm	
Thickness(T)	2.20mm ±0.20mm	
Recommended Land Pattern (A)	1.20mm Nom.	
Recommended Land Pattern (B)	2.00mm Nom.	
Recommended Land Pattern (C)	2.00mm Nom.	

Electrical Characteristics		
Inductance	470μH ±5% at 796kHz	
Rated Current	25mA	
DC Resistance [Typ.]		
DC Resistance [Max.]	40Ω	
Self Resonant Frequency [Min.]	4MHz	
Self Resonant Frequency [Typ.]		
Q [Min.]	20	
Q [Typ.]		

Other		
Operating Temp. Range (Including Self-Temp. Rise)	-40 to 105°C	
	Wave (Flow)	
Soldering Method	Reflow	
	Iron Soldering	
AEC-Q200	Yes	
Packing	Blister (Plastic)Taping [180mm Reel]	
Package Quantity	2000pcs	
Weight	0.05g	

<sup>!</sup> Images are for reference only and show exemplary products.

<sup>!</sup> This PDF document was created based on the data listed on the TDK Corporation website.

<sup>!</sup> All specifications are subject to change without notice.

#### NLV32T-471J-EFD

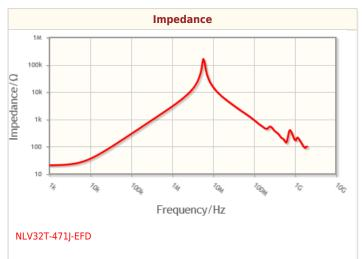


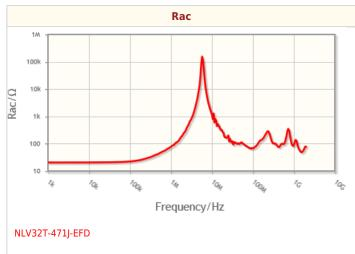


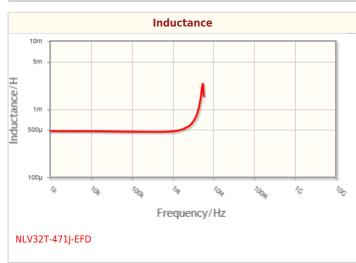


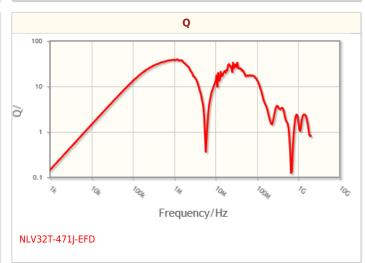


## Characteristic Graphs(This is reference data, and does not guarantee the products characteristics.)









 $<sup>! \</sup> Images \ are \ for \ reference \ only \ and \ show \ exemplary \ products. \\$ 

<sup>!</sup> This PDF document was created based on the data listed on the TDK Corporation website.

<sup>!</sup> All specifications are subject to change without notice.



### NLV32T-471J-EFD

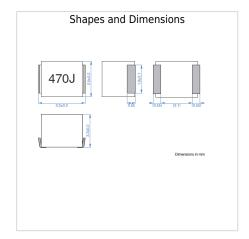









# **Associated Images**





<sup>!</sup> Images are for reference only and show exemplary products. ! This PDF document was created based on the data listed on the TDK Corporation website.

<sup>!</sup> All specifications are subject to change without notice.