

SRM50-HUAO-K21 SRS/SRM50

MOTOR FEEDBACK SYSTEMS ROTARY HIPERFACE®



SRM50-HUA0-K21 | SRS/SRM50

MOTOR FEEDBACK SYSTEMS ROTARY HIPERFACE®



Ordering information

Туре	Part no.
SRM50-HUA0-K21	7127311

Other models and accessories → www.sick.com/SRS_SRM50

Illustration may differ



Detailed technical data

Performance

Number of sine/cosine periods per revolu- tion	1,024
Number of the absolute ascertainable revo- lutions	4,096
Total number of steps	134,217,728
Measuring step	0.3 Winkelsekunden For interpolation of the sine/cosine signals with, e. g., 12 bits
Integral non-linearity typ.	\pm 45 Winkelsekunden, Error limits for evaluating sine/cosine period
Differential non-linearity	\pm 7 Winkelsekunden, Non-linearity within a sine/cosine period
Operating speed	6,000 min ⁻¹ , up to which the absolute position can be reliably produced
Interfaces	
Type of code for the absolute value	Binary
Code sequence	Increasing, when turning the shaft For clockwise rotation, looking in direction "A" (see dimen- sional drawing), for clockwise shaft rotation, looking in direction "A" (see dimensional drawing)
Communication interface	HIPERFACE®
Available memory area	128 Byte
Electrical data	
Supply voltage range	7 V DC 12 V DC
Recommended supply voltage	8 V DC
Operating power consumption (no load)	≤ 80 mA ¹⁾
Output frequency for sine/cosine signals	0 kHz 200 kHz
¹⁾ Without load.	

Mechanical data

Shaft version	Solid shaft
Flange type/stator coupling	Square flange / stator coupling
Dimensions	See dimensional drawing
Weight	0.2 g

SRM50-HUA0-K21 | SRS/SRM50

MOTOR FEEDBACK SYSTEMS ROTARY HIPERFACE®

Moment of inertia of the rotor	28.8 gcm ²
Operating speed	6,000 min ⁻¹ , 12,000 U/min (without shaft seal) 3,000 min ⁻¹ , with shaft seal
Angular acceleration	≤ 500,000 rad/s²
Operating torque	1 Ncm
Start up torque	1.5 Ncm
Permissible Load capacity of shaft	155 N (radial) 88 N (axial)
Life of ball bearings	3.6 x 10^9 revolutions
Connection type	Male connector M12, 8-pin

Ambient data

Operating temperature range	0 °C +75 °C
Storage temperature range	-40 °C +85 °C, without package
Relative humidity/condensation	90 %, Condensation not permitted
Resistance to shocks	100 g, 10 ms, 10 ms (according to EN 60068-2-27)
Frequency range of resistance to vibrations	20 g, 10 Hz 2,000 Hz (according to EN 60068-2-6)
EMC	According to EN 61000-6-2 and EN 61000-6-3 $^{1)}$
Enclosure rating	IP40, with mating connector inserted (according to IEC 60529)

¹⁾ The EMC according to the standards quoted is achieved when the motor feedback system is mounted in an electrically conductive housing, which is connected to the central earthing point of the motor controller via a cable screen. The GND (OV) connection of the supply voltage is also grounded here. If other screening concepts are used, users must perform their own tests.

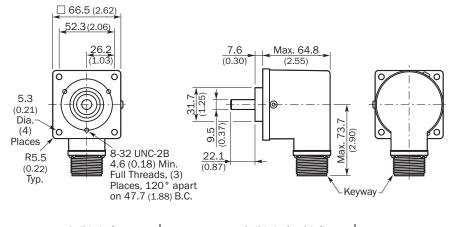
Classifications

ECI@ss 5.0	27270590
ECI@ss 5.1.4	27270590
ECI@ss 6.0	27270590
ECI@ss 6.2	27270590
ECI@ss 7.0	27270590
ECI@ss 8.0	27270590
ECI@ss 8.1	27270590
ECI@ss 9.0	27270590
ETIM 5.0	EC001486
ETIM 6.0	EC001486
UNSPSC 16.0901	41112113

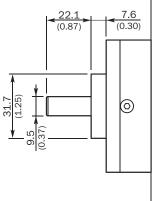
SRM50-HUA0-K21 | SRS/SRM50

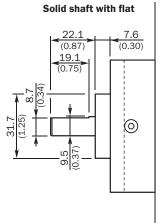
MOTOR FEEDBACK SYSTEMS ROTARY HIPERFACE®

Dimensional drawing (Dimensions in mm (inch))



Solid shaft





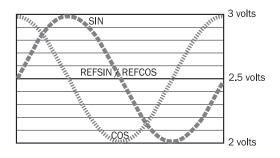
PIN assignment

View of the plug-in face



Diagram

Signal diagram for clockwise rotation of the shaft looking in direction "A" (see dimensional drawing)1 period = 360 ° : 1024



Recommended accessories

Other models and accessories → www.sick.com/SRS_SRM50

	Brief description	Туре	Part no.	
Plug connectors and cables				
	Head A: cable Head B: cable Cable: HIPERFACE®, HIPERFACE®, drag chain use, PUR, halogen-free, shielded	LTG-2708-MW	6028361	
	Head A: female connector, M23, 12-pin, straight Head B: male connector, M23, 17-pin, straight Cable: HIPERFACE®, unshielded, 1 m	DSL-2317-G01MJB2	2071328	
	Head A: female connector, JST, 8-pin, straight Head B: male connector, M23, 17-pin, straight Cable: HIPERFACE®, unshielded, 1 m	DSL-2317-G01MJB6	2071327	
	Head A: female connector, M12, 8-pin, straight Head B: male connector, M23, 17-pin, straight Cable: HIPERFACE®, unshielded, 1 m	DSL-2317-G01MJC1	2071329	
	Head A: female connector, terminal box, 8-pin, straight Head B: male connector, M23, 17-pin, straight Cable: HIPERFACE®, unshielded, 1 m	DSL-2317-G01MJC6	2071330	
Programming and configuration tools				
	SVip® LAN programming tool for all motor feedback systems	PGT-11-S LAN	1057324	
60.0	SVip® WLAN programming tool for all motor feedback systems	PGT-11-S WLAN	1067474	

SICK AT A GLANCE

SICK is one of the leading manufacturers of intelligent sensors and sensor solutions for industrial applications. A unique range of products and services creates the perfect basis for controlling processes securely and efficiently, protecting individuals from accidents and preventing damage to the environment.

We have extensive experience in a wide range of industries and understand their processes and requirements. With intelligent sensors, we can deliver exactly what our customers need. In application centers in Europe, Asia and North America, system solutions are tested and optimized in accordance with customer specifications. All this makes us a reliable supplier and development partner.

Comprehensive services complete our offering: SICK LifeTime Services provide support throughout the machine life cycle and ensure safety and productivity.

For us, that is "Sensor Intelligence."

WORLDWIDE PRESENCE:

Contacts and other locations -www.sick.com



Online data sheet

